	TRIBHUVAN UNIVERSITY	Exam.	signst provide the	Back		
	INSTITUTE OF ENGINEERING	Level	BE	Full Marks	80	
Ex	amination Control Division	Programme	BEX	Pass Marks	32	
	2075 Ashwin	Year / Part	IV / I	Time	3 hrs.	
	Caliert. E	iltan Dagion (	EV704	* 		
<u></u>		ilter Design (	nang dan berger dina - panela di an pan didiki ang ang didiki ang ang dan berger (1996). Ang di			
4	1 0	swers in their o	wn words as	far as practicable		
	Attempt <u>All</u> questions. The figures in the margin indicate <u>Full</u>	Marks				
	Necessary tables are attached herewith					
	Assume suitable data if necessary.			•		
		1. 1. 1. 0 De		and in a constitute		1714
	What is the importance of scaling in Fil					[2+4
2.	Derive the expression to calculate the					
	to find the order for given specification determine pole locations and transfer fu		$\alpha_{\min} = 20 \text{ dE}$	s and $\omega_s/\omega_p = 1.5$ .		+2+4
			otion of ard	andar Dagaal Tha		2.1
3.	What is a constant delay filter? Find response having a constant delay.	the transfer fun	ction of 3	order Bessel 1 ho	IIISON	[2+4
	1	turn of a still	2 Obtain a	handness filter h		
4.	What is the importance of frequency $\omega_0 = 2000 \text{ rad/s}$ and $B = 400 \text{ rad/s}$	transformation	order Butte	rworth lownass	filter	
	$\omega_0 = 2000$ rad/s and $B = 400$ rad/ [Refer table 2]	s nom tourur	order Dutte	a worth to wpuss	Inter.	[1+4
5	Which of the following is LC lossles	s functions an	d why? Picl	k one of the vali	d LC	-
5.	lossless functions and realise it using F				[2-	+3+3
	i) $Z_1(s) = \frac{s(s^2+4)(s^2+6)}{(s^2+3)(s^2+9)}$ ii) $Z_2(s) = \frac{(s^2+3)(s^2+6)}{s(s^2+4)(s^2+9)}$					
	$(s^2+3)(s^2+6)$					
	11) $Z_2(s) = \frac{1}{s(s^2+4)(s^2+9)}$					
	[c4   A](c4   6]					
	iii) $Z_3(s) = \frac{(s^2+4)(s+6)}{(s^2+6)(s+6)}$					
	iii) $Z_3(s) = \frac{(s^2+4)(s^2+6)}{s(s^2+3)(s^2+9)}$					
	iii) $Z_3(s) = \frac{(s^{-+4})(s^{-+6})}{s(s^{2}+3)(s^{2}+9)}$ iv) $Z_4(s) = \frac{(s^{2}+3)(s^{2}+6)}{(s^{2}+4)(s^{2}+9)}$					
	iv) $Z_4(s) = \frac{(s^2+3)(s^2+6)}{(s^2+4)(s^2+9)}$	1.2 Who	t is some shift	ting by partial rate	moval	
6.	iv) $Z_4(s) = \frac{(s^2+3)(s^2+6)}{(s^2+4)(s^2+9)}$ What is transmission zeros in two port		t is zero shil	fting by partial rer	moval	<b>[1</b> +3
	iv) $Z_4(s) = \frac{(s^2+3)(s^2+6)}{(s^2+4)(s^2+9)}$ What is transmission zeros in two port of pole? Explain with suitable example					[1+3
	iv) $Z_4(s) = \frac{(s^2+3)(s^2+6)}{(s^2+4)(s^2+9)}$ What is transmission zeros in two port of pole? Explain with suitable example Design a third order Butterworth low	e. w pass filter us	sing resistiv	ely terminated lo		
7.	iv) $Z_4(s) = \frac{(s^2+3)(s^2+6)}{(s^2+4)(s^2+9)}$ What is transmission zeros in two port of pole? Explain with suitable example Design a third order Butterworth low ladder with unequal termination. $R_1 = 1$	w pass filter us $\Omega$ and $R_2 = 4$ §	sing resistiv Ω. [Refer tab	ely terminated lo ole 1]	ossless	
7.	iv) $Z_4(s) = \frac{(s^2+3)(s^2+6)}{(s^2+4)(s^2+9)}$ What is transmission zeros in two port of pole? Explain with suitable example Design a third order Butterworth low ladder with unequal termination. $R_1 = 1$ Derive transfer function of Sallen Key	w pass filter us $\Omega$ and $R_2 = 4$ for a state of the second s	sing resistiv Ω. [Refer tab r. Design sec	ely terminated lo ole 1] cond order Butter	worth	
7.	iv) $Z_4(s) = \frac{(s^2+3)(s^2+6)}{(s^2+4)(s^2+9)}$ What is transmission zeros in two port of pole? Explain with suitable example Design a third order Butterworth low ladder with unequal termination. $R_1 = 1$ Derive transfer function of Sallen Key low pass filter using Sallen Key biquad	w pass filter us $\Omega$ and $R_2 = 4.9$ γ low pass filter d. In your final	sing resistive Ω. [Refer tab r. Design see design the v	ely terminated lo ble 1] cond order Butter alues of capacitor	worth	[7
7.	iv) $Z_4(s) = \frac{(s^2+3)(s^2+6)}{(s^2+4)(s^2+9)}$ What is transmission zeros in two port of pole? Explain with suitable example Design a third order Butterworth low ladder with unequal termination. $R_1 = 1$ Derive transfer function of Sallen Key low pass filter using Sallen Key biquation be 0.01 µF and feedback resisters should	w pass filter us $\Omega$ and $R_2 = 4$ s $\Omega$ low pass filter d. In your final d also be equal.	sing resistive Ω. [Refer tab r. Design see design the v [Use Table	ely terminated lo ble 1] cond order Butter alues of capacitor 1]	worth must	[7
7.	iv) $Z_4(s) = \frac{(s^2+3)(s^2+6)}{(s^2+4)(s^2+9)}$ What is transmission zeros in two port of pole? Explain with suitable example Design a third order Butterworth low ladder with unequal termination. $R_1 = 1$ Derive transfer function of Sallen Key low pass filter using Sallen Key biquad be 0.01 µF and feedback resisters should What is RC-CR transformation? How	w pass filter us $\Omega$ and $R_2 = 4$ s $\Omega$ low pass filter d. In your final d also be equal. can you conve	sing resistiv Ω. [Refer tab r. Design see design the v [Use Table rt a Sallen F	ely terminated lo ble 1] cond order Butter alues of capacitor 1]	worth must	[7 [4+4
7. 8. 9.	iv) $Z_4(s) = \frac{(s^2+3)(s^2+6)}{(s^2+4)(s^2+9)}$ What is transmission zeros in two port of pole? Explain with suitable example Design a third order Butterworth low ladder with unequal termination. $R_1 = 1$ Derive transfer function of Sallen Key low pass filter using Sallen Key biquate be 0.01 µF and feedback resisters should What is RC-CR transformation? How the Sallen Key High pass filter using R	w pass filter us $\Omega$ and $R_2 = 4.9$ y low pass filter d. In your final d also be equal. can you conve C-CR transform	sing resistive Ω. [Refer tab r. Design see design the v [Use Table rt a Sallen F nation?	ely terminated lo ole 1] cond order Butter alues of capacitor 1] Key low pass filte	worth r must er into	[1+3 [7 [4+4 [4
7. 8. 9.	iv) $Z_4(s) = \frac{(s^2+3)(s^2+6)}{(s^2+4)(s^2+9)}$ What is transmission zeros in two port of pole? Explain with suitable example Design a third order Butterworth low ladder with unequal termination. $R_1 = 1$ Derive transfer function of Sallen Key low pass filter using Sallen Key biquat be 0.01 µF and feedback resisters shoul What is RC-CR transformation? How the Sallen Key High pass filter using R What information do you get when	w pass filter us $\Omega$ and $R_2 = 4$ s $\Omega$ low pass filter d. In your final d also be equal. can you conve C-CR transform sensitivity of >	sing resistive Ω. [Refer tab r. Design see design the v [Use Table rt a Sallen H nation? α with respe	ely terminated lo ole 1] cond order Butter alues of capacitor 1] Key low pass filte ect to y is -3. Pe	worth r must er into erform	[7 [4+4
7. 8. 9.	iv) $Z_4(s) = \frac{(s^2+3)(s^2+6)}{(s^2+4)(s^2+9)}$ What is transmission zeros in two port of pole? Explain with suitable example Design a third order Butterworth low ladder with unequal termination. $R_1 = 1$ Derive transfer function of Sallen Key low pass filter using Sallen Key biquate be 0.01 µF and feedback resisters should What is RC-CR transformation? How the Sallen Key High pass filter using R	w pass filter us $\Omega$ and $R_2 = 4$ s $\Omega$ low pass filter d. In your final d also be equal. can you conve C-CR transform sensitivity of >	sing resistive Ω. [Refer tab r. Design see design the v [Use Table rt a Sallen H nation? α with respe	ely terminated lo ole 1] cond order Butter alues of capacitor 1] Key low pass filte ect to y is -3. Pe	worth r must er into erform	[7 [4+4 [4
7. 8. 9.	iv) $Z_4(s) = \frac{(s^2+3)(s^2+6)}{(s^2+4)(s^2+9)}$ What is transmission zeros in two port of pole? Explain with suitable example Design a third order Butterworth low ladder with unequal termination. $R_1 = 1$ Derive transfer function of Sallen Key low pass filter using Sallen Key biquate be 0.01 µF and feedback resisters should What is RC-CR transformation? How the Sallen Key High pass filter using R What information do you get when sensitivity analysis for $\omega_0$ of Sallen Key capacitors present in the circuit.	w pass filter us $\Omega$ and $R_2 = 4$ g $\Omega$ low pass filter d. In your final d also be equal. can you conve C-CR transform sensitivity of γ y low pass filte	sing resistive Ω. [Refer tab r. Design see design the v [Use Table rt a Sallen F nation? a with respect r with respect	ely terminated lo ole 1] cond order Butter alues of capacitor 1] Key low pass filte ect to y is -3. Pe ot to all the resister	worth r must er into erform rs and	[7 [4+4 [4
<ol> <li>7.</li> <li>8.</li> <li>9.</li> <li>10</li> </ol>	iv) $Z_4(s) = \frac{(s^2+3)(s^2+6)}{(s^2+4)(s^2+9)}$ What is transmission zeros in two port of pole? Explain with suitable example Design a third order Butterworth low ladder with unequal termination. $R_1 = 1$ Derive transfer function of Sallen Key low pass filter using Sallen Key biquad be 0.01 µF and feedback resisters shoul What is RC-CR transformation? How the Sallen Key High pass filter using R What information do you get when sensitivity analysis for $\omega_0$ of Sallen Key	w pass filter us $\Omega$ and $R_2 = 4$ g $\Omega$ low pass filter d. In your final d also be equal. can you conve C-CR transform sensitivity of γ y low pass filte	sing resistive Ω. [Refer tab r. Design see design the v [Use Table rt a Sallen F nation? a with respect r with respect	ely terminated lo ole 1] cond order Butter alues of capacitor 1] Key low pass filte ect to y is -3. Pe ot to all the resister	worth r must er into erform rs and	[7 [4+4 [4
<ol> <li>7.</li> <li>8.</li> <li>9.</li> <li>10</li> <li>11</li> </ol>	iv) $Z_4(s) = \frac{(s^2+3)(s^2+6)}{(s^2+4)(s^2+9)}$ What is transmission zeros in two port of pole? Explain with suitable example Design a third order Butterworth low ladder with unequal termination. $R_1 = 1$ Derive transfer function of Sallen Key low pass filter using Sallen Key biquad be 0.01 µF and feedback resisters shoul What is RC-CR transformation? How the Sallen Key High pass filter using R What information do you get when sensitivity analysis for $\omega_0$ of Sallen Key capacitors present in the circuit. What is GIC? How a GIC can be un necessary figures and expression.	w pass filter us $\Omega$ and $R_2 = 4.9$ $\gamma$ low pass filter d. In your final d also be equal. can you conve C-CR transform sensitivity of $\gamma$ $\gamma$ low pass filte sed to simulate	sing resistive Ω. [Refer tab r. Design see design the v [Use Table rt a Sallen H nation? c with respect r with respect e grounded	ely terminated lo ole 1] cond order Butter alues of capacitor 1] Cey low pass filte ect to y is -3. Pe et to all the resister inductor? Explain	er into er form rs and n with	[7 [4+4 [4
<ol> <li>7.</li> <li>8.</li> <li>9.</li> <li>10</li> <li>11</li> </ol>	iv) $Z_4(s) = \frac{(s^2+3)(s^2+6)}{(s^2+4)(s^2+9)}$ What is transmission zeros in two port of pole? Explain with suitable example Design a third order Butterworth low ladder with unequal termination. $R_1 = 1$ Derive transfer function of Sallen Key low pass filter using Sallen Key biqua- be 0.01 µF and feedback resisters shoul What is RC-CR transformation? How the Sallen Key High pass filter using R What information do you get when sensitivity analysis for $\omega_0$ of Sallen Key capacitors present in the circuit. What is GIC? How a GIC can be u	w pass filter us $\Omega$ and $R_2 = 4.9$ $\gamma$ low pass filter d. In your final d also be equal. can you conve C-CR transform sensitivity of $\gamma$ $\gamma$ low pass filte sed to simulate	sing resistive Ω. [Refer tab r. Design see design the v [Use Table rt a Sallen H nation? c with respect r with respect e grounded	ely terminated lo ole 1] cond order Butter alues of capacitor 1] Cey low pass filte ect to y is -3. Pe et to all the resister inductor? Explain	er into er form rs and n with	[7 [4+4
<ol> <li>7.</li> <li>8.</li> <li>9.</li> <li>10</li> <li>11</li> <li>112</li> </ol>	iv) $Z_4(s) = \frac{(s^2+3)(s^2+6)}{(s^2+4)(s^2+9)}$ What is transmission zeros in two port of pole? Explain with suitable example Design a third order Butterworth low ladder with unequal termination. $R_1 = 1$ Derive transfer function of Sallen Key low pass filter using Sallen Key biquad be 0.01 µF and feedback resisters shoul What is RC-CR transformation? How the Sallen Key High pass filter using R What information do you get when sensitivity analysis for $\omega_0$ of Sallen Key capacitors present in the circuit. What is GIC? How a GIC can be un necessary figures and expression. Simulate the Butterworth 4 <sup>th</sup> order lanetwork using FDNR. (Refer table 2) What is a switched capacitor filter? H	w pass filter us $\Omega$ and $R_2 = 4.9$ y low pass filter d. In your final d also be equal. can you conve C-CR transform sensitivity of y y low pass filter sed to simulate pow pass filter if ow resistor, sum	sing resistive Ω. [Refer tab r. Design see design the v [Use Table rt a Sallen H nation? a with respect r with respect grounded in resistively naming integr	ely terminated lo ole 1] cond order Butter alues of capacitor 1] Cey low pass filte ect to y is -3. Pe et to all the resister inductor? Explain y – terminated lo	er into er into erform rs and n with ossless g lossy	[7 [4+4 [4 [1+4 [:
<ol> <li>7.</li> <li>8.</li> <li>9.</li> <li>10</li> <li>11</li> <li>112</li> </ol>	iv) $Z_4(s) = \frac{(s^2+3)(s^2+6)}{(s^2+4)(s^2+9)}$ What is transmission zeros in two port of pole? Explain with suitable example Design a third order Butterworth low ladder with unequal termination. $R_1 = 1$ Derive transfer function of Sallen Key low pass filter using Sallen Key biquat be 0.01 µF and feedback resisters shoul What is RC-CR transformation? How the Sallen Key High pass filter using R What information do you get when sensitivity analysis for $\omega_0$ of Sallen Key capacitors present in the circuit. What is GIC? How a GIC can be un necessary figures and expression.	w pass filter us $\Omega$ and $R_2 = 4.9$ y low pass filter d. In your final d also be equal. can you conve C-CR transform sensitivity of y y low pass filter sed to simulate pow pass filter if ow resistor, sum	sing resistive Ω. [Refer tab r. Design see design the v [Use Table rt a Sallen H nation? a with respect r with respect grounded in resistively naming integr	ely terminated lo ole 1] cond order Butter alues of capacitor 1] Cey low pass filte ect to y is -3. Pe et to all the resister inductor? Explain y – terminated lo	er into er into erform rs and n with ossless g lossy	[7 [4+4 [4 [1+4 [:

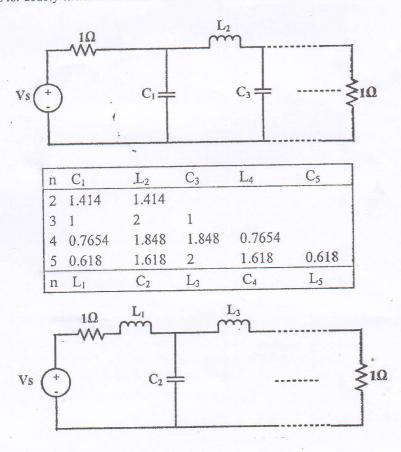
Table 1: Pole Location for Butterworth Responses

13

n=2	n=3	n=4	n=5
- 0.7071068 ± j 0.7071068	- 0.50 ± j 0.86603	- 0.3826834 ± j 0.9238795 - 0.9238795	- 0.809017 ± j 0.5877852 - 0.309017
	- 1.0	± j 0. 3826834	± j 0. 9510565

#### Table 2:

Elements values for doubly terminated Butterworth filter normalized to half power frequency of 1 rad/s



7

21 TRIBHUVAN UNIT	VERSITY Exam.	J. Carlo Anto	Regular	a desta
INSTITUTE OF ENGL	NEERING Level	BE	Full Marks	80
<b>Examination Contr</b>	ol Division Program	me BEX	Pass Marks	32
2074 Chaitra	Year / Pa	rt IV/I	Time	3 hrs.

Subject: - Filter Design (EX704)

- ✓ Candidates are required to give their answers in their own words as far as practicable.
- ✓ Attempt <u>All</u> questions.
- ✓ The figures in the margin indicate <u>Full Marks</u>.
- <u>Necessary tables are attached herewith.</u>
- ✓ Assume suitable data if necessary.
- 1. What is a filter? What is its importance in communication? Explain ideal response and response of practical filter. [1+2+3]
- Derive an expression to calculate the order of Chebyshev low pass filter. Use this formula to find the order of Chebyshev low pass filter having following specification; [3+3]
  - a) For pass band extending from f = 0 Hz to f = 3.2 KHz, the attenuation should not exceed 0.4dB
  - b) For stop band extending from f = 9.8 KHz to  $f = \infty$ , the attenuation should not be less than 52 dB
- 3. What is an all pass filter? What is its importance? Derive the transfer function of second order constant delay filter. [1+1+4]
- 4. What is frequency transformation? How can you convert a low pass filter into a band stop filter using frequency transformation? Explain with suitable example. [2+4]
- 5. What are the properties of RC impedance function? Which of the following is valid RC impedance function? State with reason. Pick a valid RC impedance function and realize it using foster I and cauer I method.
  [2+2+3+3]

$$z(s) = \frac{s(s^2 + 2)}{(s^2 + 1)}$$

 $z(s) = \frac{(s+1)(s+5)}{(s+3)(s+7)}$ 

 $z(s) = \frac{(s+3)(s+7)}{(s+1)(s+5)}$ 

$$z(s) = \frac{(s+1)(s+3)}{(s+4)(s+5)}$$

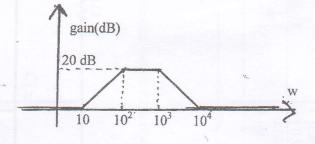
- 6. Define zeros of transmission. How zeros of transmission can be realized? Explain with suitable example.
- What information do you get from reflection coefficient? Design a third order Butterworth low pass filter using Resistively terminated lossless ladder with equal termination of 1Ω. (Use table 1)

[1+5]

[4]

- 8. Draw the circuit diagram of Tow-Thomas low pass biqaud circuit and derive its transfer function. Design a second order low pass filter using Tow-Thomas biquad poles at -450± j893.03 and dc gain of 1.5. The final circuit should consist practically realizable elements. [4+4]
  9. How excess gain can be compensated in sallen key filter? Explain. [5]
  10. Define sensitivity Perform sensitivity analysis of Tow-Thomas biquad low pass filter. [1+4]
  11. What is ideal gyrator? How can you simulate inductor using gyrator? Explain with necessary derivation. [1+4]
  12. Design the fourth order Butterworth low pass filter using leapfrag simulation. In your final design the half power frequency should be 10000 rad/s and practically realizable
- 13. What are the applications of switched capacitor filter? Design a switched capacitor filter for following requirements.

elements. [Refer table 2]



\*\*\*

P.T.03

[7]

[6]

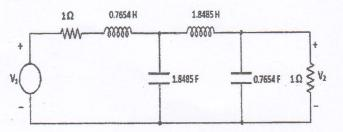
21 TRIBHUVAN UNIVERSITY	Exam.		Back	Sec. Sec.
INSTITUTE OF ENGINEERING	Level	BE	Full Marks	80
	Programme	BEX	Pass Marks	32
2074 Ashwin	Year / Part	IV/I	Time	3 hrs.

# Subject: - Filter Design (EX704)

- ✓ Candidates are required to give their answers in their own words as far as practicable.
- ✓ Attempt <u>All</u> guestions.
- ✓ The figures in the margin indicate Full Marks.
- ✓ Assume suitable data if necessary.
- 1. Define and explain the following terms with necessary diagrams:  $\alpha_p$ ,  $\alpha_s$ ,  $\omega_p$ ,  $\omega_s$ . What is scaling? Derive element scaling equations. [4+4]
- What are the characteristics of Inverse Chebyshev response? Derive the expression to calculate the required order of Inverse Chebyshev lowpass filter. Using your expression calculate the required order of Inverse Chebyshev filter for following lowpass filter specifications.

$$\omega_p = 10000, \ \omega_s = 20000 \ rad/s$$
  $\alpha_{max} = 0.4, \ \alpha_{min} = 16 \ dB$ 

- What is constant delay filter? Obtain the transfer function of second order constant delay filter. Also mention the importance of delay equalization. [8]
- 4. What is frequency transformation in filter design? How can you obtain a bandpass filter from given lowpass filter at normalized frequency? Obtain a bandpass filter having  $\omega_1=100$  rad/s and  $\omega_2=10000$  rad/s from following lowpass filter at normalized frequency. [1+3+4]



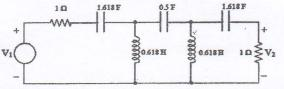
 What are the properties of lossless one port function? Realize the following function using Cauer I and Foster II method. [2+3+3]

$$Z(s) = \frac{s(s^2 + 4)}{(s^2 + 2)(s^2 + 6)}$$

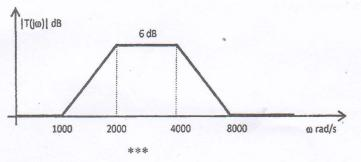
- 6. Define transmission and reflection coefficient. Synthesize  $t(s) = 1/(s^3+2s^2+2s+1)$  in LC ladder circuit terminated with  $R_1=R_2=1\Omega$ . [3+5]
- 7. Draw the circuit diagram of Sallen-Key lowpass biquad circuit and derive the transfer function. How can you obtain highpass filter from lowpass one? Design the second order lowpass Butterworth filter having half power frequency of 12 KHz using Sallen-Key biquad circuit.  $T_2(s) = 1/(s^2+\sqrt{2} s+1)$  [4+2+4]
- What is the importance of sensitivity analysis in filter design? Perform the sensitivity analysis of Tow Thomas lowpass filter. [2+4]

9. What is generalized impedance converter (GIC)? Explain how inductors can be simulated using GIC? Simulate the following highpass filter by active simulation of grounded inductors such that  $\omega_0$  is 4000 rad/s and [4+4] practically realizable elements.

-



10. What is switched capacitor filter? What are its applications? Design a switched capacitor filter for following [3+5] requirement.



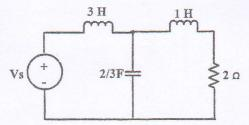
26 TRIBHUVAN UNIVERSITY	Exam.	New Back	(2066 & Later	<b>Batch</b> )
INSTITUTE OF ENGINEERING	Level	BE	Full Marks	80
<b>Examination Control Division</b>	Programme	BEX	Pass Marks	32
2073 Shrawan	Year / Part	IV / 1	Time	3 hrs.

Subject: - Filter Design (EX704)

- ✓ Candidates are required to give their answers in their own words as far as practicable.
- ✓ Attempt <u>All</u> questions.
- ✓ The figures in the margin indicate *Full Marks*.
- ✓ Assume suitable data if necessary.

1. What is Normalization and De-normalization? A low pass filter has half power frequency of  $w_0$  rad/s. Derive formula to calculate the new value of the resisters, capacitors and aductors present in the low pass filter if you want to change its half power frequency to  $w_n$  rad/s.

- What are the characteristics of Elliptical Response? Compare it with Chebyshev and Inverse Chebyshev response. [3+2+2]
- 3. What is a constant delay filter? Obtain the transfer function of second order constant delay filter. [4]
- The following low pass filter has passband frequency w<sub>p</sub> of 1 rad/s. Transform it into a highpass filter having passband frequency of 2KHz. [4]



5 Which of the following functions are LC driving point impedance function and why? [2+3+3]

$$Z(s) = \frac{s^4 + 10s^2 + 9}{s^3 + 4s}$$
$$Z(s) = \frac{s^3 + 4s}{s^4 + 5s^2 + 6}$$

Also find the Foster parallel and cauer I form of the valid LC driving point impedance function.

- 6. What is zero shifting by partial removal of pole? How can two-port passive circuits be synthesized using zero-shifting by partial pole removal? Explain. [1+4]
- 7. What is Transmission and Reflection Coefficient? How resistively terminated ladder network can be realized with finite transmission zeroes? Explain. [2+4]

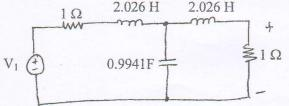
[2+5]

 Draw the circuit diagram of Tow Thomas low pass filter and derives its transfer function. Realize following low pass filter using Tow Thomas biquad circuit. [4+4]

$$T(s) = \frac{-2000}{s^2 + 500s + 1000000}$$

-

- 9. How can the gain enhancement be performed in a Sallen-Key circuit? Explain with necessary diagram.
- 10. What is sensitivity? Describe it's importance in filter design? Perform sensitivity analysis of quality factor in Tow Thomas Low Pass Filter.
- 11. What is GIC? How a GIC can be used to simulate a grounded inductor? Explain with necessary figures and derivations.
- 12. The following circuit is a third-order Chebyshev lowpass filter. Simulate it using the leapfrog method. The final design should have  $w_0 = 4000$  rad/s and practically realizable element values.



13. Why resistors are replaced by switched capacitor in IC technology? How can you simulate a resistor using a switched capacitor? Explain with necessary derivations. Also draw the switched capacitor equivalent circuit for inverting summer lossy integration and non inverting integrator.

\*\*\*

[7]

[5]

[6]

[5]

[8]

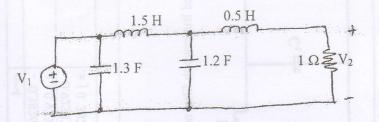
21 TRIBHUVAN UNIVERSITY	Exam.		Regular	
INSTITUTE OF ENGINEERING	Level	BE	Full Marks	80
<b>Examination Control Division</b>	Programme	BEX	Pass Marks	32
2072 Chaitra	Year / Part	IV/I	Time	3 hrs.

Subject: - Filter Design (EX704)

✓ Candidates are required to give their answers in their own words as far as practicable.

✓ Attempt <u>All</u> questions.

- ✓ The figures in the margin indicate Full Marks.
- ✓ Necessary tables are attached herewith.
- ✓ Assume suitable data if necessary.
- 1. What is the significance of normalization and de-normalization in filter design? The following is a pass filter with  $\omega_p = 1$  rad/sec. Modify the circuit so that it becomes a low pass filter with a pass band of 1000 rad/sec and a load resistance of 75  $\Omega$ .



Derive an expression to calculate the order of Inverse Chebyshev low pass filter. Use this formula to estimate the order of Inverse Chevyshev low pass filter having following specification: [5+3]

 $\alpha_{max} = 0.25 \, dB$ ,  $w_p = 1000 \, rad/s$ 

 $\alpha_{\min} = 18 \, dB$ ,  $w_s = 1400 \, rad/s$ 

#### 3. What is delay equalization? How can it be done? Explain with necessary figures.

- 4. What are the applications of Frequency Transformation in Filter Design. How can you obtain a high pass filter from a given low pass filter? Explain with a suitable example.
- 5. Which of the following is LC lossless function and why? Pick one of the valid LC lossless functions and synthesize it using Foster and Cauer methods. [2+3+3]

i) 
$$Z_1(s) = \frac{s(s^2 + 4)(s^2 + 9)}{(s^2 + 2)(s^2 + 10)}$$
  
ii)  $Z_2(s) = \frac{(s^2 + 2)(s^2 + 10)}{s(s^2 + 5)}$   
iii)  $Z_3(s) = \frac{s^2 + 25}{s(s^2 + 5)(s^2 + 50)}$ 

6. Define transmission zeros. How zeros of transmission be realized? Explain with suitable example.

[5]

[5]

[6]

[2+3]

7. Design a third order Butterworth low pass filter using resistively terminated lossless ladder with unequal termination.  $R_1 = 1\Omega$  and  $R_2 = 4\Omega$  (Refer table 1)

[7]

[5]

[8]

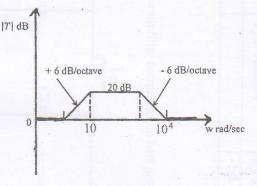
[5]

[6]

8. Realize the following transfer function by cascading two first-order sections using inverting op-amp configuration.

$$T(s) = \frac{12}{s^2 + 8s + 12}$$

- 9. Design Sallen key lowpass filter for fourth order Butter worth filter. The final circuit should have  $w_0 = 10,000$  rad/s have and practically realizable elements. (Refer table 1).
- 10. What information do you get when the sensitivity of x with respect to y is -5? Perform sensitivity analysis for center frequency (w<sub>0</sub>) of the Sallen Key low pass filter with respect to all the resistors and capacitors present in the circuit. [1+4]
- 11. Draw the circuit diagram of an generalized impedance converter. Derive the relationship between input and output current. How can it be used to simulate a grounded FDNR? Explain.
- 12. Design a Fourth order Butterworth low pass filter having half power frequency of 4000 rad/s using Frequency dependent negative resister (FDNR). (Use table 2)
- 13. What is switched capacitor filter? Design a switched capacitor filter to realize the magnitude response given below: [1+6]



21 TRIBHUVAN UNIVERSITY INSTITUTE OF ENGINEERING Examination Control Division 2072 Chaitra

Exam.	Regular				
Level	BE	Full Marks	80		
Programme	BEX	Pass Marks	32		
Year / Part	IV / I	Time	3 hrs.		

[5]

[6]

[5]

<b>a</b> 1	• ,	T7*1.	<b>n</b> '	1011000
NIIh	10C1 .	- Hilter	Design	7 H Y /11A
Unv.	cci.	- I III	DUSIEI	(Lm) (UT)

✓ Candidates are required to give their answers in their own words as far as practicable.

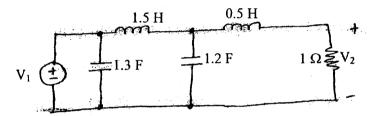
✓ Attempt <u>All</u> questions.

✓ The figures in the margin indicate Full Marks.

✓ <u>Necessary tables are attached herewith.</u>

✓ Assume suitable data if necessary.

A. What is the significance of normalization and de-normalization in filter design? The following is a pass filter with  $ω_p = 1$  rad/sec. Modify the circuit so that it becomes a low pass filter with a pass band of 1000 rad/sec and a load resistance of 75 Ω. [2+3]



Derive an expression to calculate the order of Inverse Chebyshev low pass filter. Use this formula to estimate the order of Inverse Chevyshev low pass filter having following specification:
[5+3]

 $\alpha_{max} = 0.25 \, dB$ ,  $w_n = 1000 \, rad/s$ 

 $\alpha_{\min} = 18 \, dB$ ,  $w_s = 1400 \, rad/s$ 

3. What is delay equalization? How can it be done? Explain with necessary figures.

What are the applications of Frequency Transformation in Filter Design. How can you obtain a high pass filter from a given low pass filter? Explain with a suitable example.

5 Which of the following is LC lossless function and why? Pick one of the valid LC lossless functions and synthesize it using Foster and Cauer methods. [2+3+3]

i) 
$$Z_{1}(s) = \frac{s(s^{2} + 4)(s^{2} + 9)}{(s^{2} + 2)(s^{2} + 10)}$$
  
ii)  $Z_{2}(s) = \frac{(s^{2} + 2)(s^{2} + 10)}{s(s^{2} + 5)}$   
iii)  $Z_{3}(s) = \frac{s^{2} + 25}{s(s^{2} + 5)(s^{2} + 50)}$ 

Define transmission zeros. How zeros of transmission be realized? Explain with suitable example.

Design a third order Butterworth low pass filter using resistively terminated lossless ladder with unequal termination.  $R_1 = 1\Omega$  and  $R_2 = 4\Omega$  (Refer table 1)

[7] .

[5]

[5]

[6] .

[1+6]

Realize the following transfer function by cascading two first-order sections using inverting op-amp configuration.

$$\Gamma(s) = \frac{12}{s^2 + 8s + 12}$$

7-

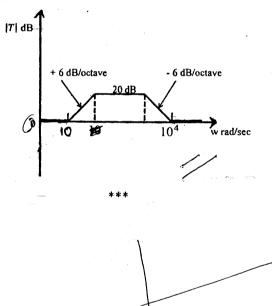
9. Design Sallen key lowpass filter for fourth order Butter worth filter. The final circuit should have  $w_0 = 10,000$  rad/s have and practically realizable elements. (Refer table 1). [8] =

10 What information **do** you get when the sensitivity of x with respect to y is -5? Perform sensitivity analysis **for** center frequency (w<sub>0</sub>) of the Sallen Key low pass filter with respect to all the resistors and capacitors present in the circuit. [1+4]

1). Draw the circuit diagram of an generalized impedance converter. Derive the relationship between input and output current. How can it be used to simulate a grounded FDNR? Explain.

12. Design a Fourth order Butterworth low pass filter having half power frequency of 4000 rad/s using Frequency dependent negative resister (FDNR). (Use table 2)

3. What is switched capacitor filter? Design a switched capacitor filter to realize the magnitude response given below:



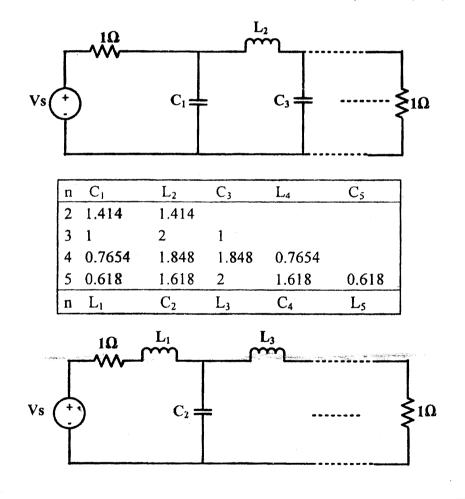
# Table 1:Pole Location for Butterworth Responses


1

n=2	n=3	n=4	n=5
- 0.7071068	- 0.50	- 0.3826834	- 0.809017
± j 0.7071068	± j 0.86603 - 1.0	± j 0.9238795 - 0.9238795 ± j 0. 3826834	± j 0.5877852 - 0.309017 ± j 0.9510565
			-1.0

## Table 2:

Elements values for doubly terminated Butterworth filter normalized to half power frequency of 1 rad/s





27 TRIBHUVAN UNIVERSITY INSTITUTE OF ENGINEERING Examination Control Division 2071 Chaitra

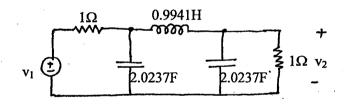
Exam.	Regular				
Level	BE	Full Marks	80		
Programme	BEX	Pass Marks	32		
Year / Part	IV / I	Time	3 hrs.		

Subject: - Filter Design
--------------------------

- ✓ Candidates are required to give their answers in their own words as far as practicable.
- ✓ Attempt <u>All</u> questions.
- ✓ The figures in the margin indicate <u>Full Marks</u>.
- ✓ Assume suitable data if necessary.
- Y. What is the significance of scaling in filter design? Derive the necessary expressions to determine the new values of circuit elements in the case of magnitude and frequency scaling.
- 2. Derive an expression to calculate the order of Inverse Chebyshev low pass filter. Use this formula to estimate the order of Chebyshev low pass filter having following specifications:

 $\alpha_{max} = 0.25 \,dB, \qquad \omega_p = 1000 rad/s$  $\alpha_{min} = 18 \,dB, \qquad \omega_s = 1400 rad/s$ 

- +3, Explain the importance of all pass filters in delay equalization. Find the transfer function of fourth order Bessel-Thomson low pass filter.
- 4. What is the importance of frequency transformation in filter design? The circuit given in figure below is a lawpass filter having passband frequency of 1 rad/s. Obtain a band pass filter having  $\omega_0 = 2000$  rad/s and B = 400 rad/s.



5. Which of the following functions are LC driving point impedance function and why? [2+3+3]

$$Z(s) = 2\frac{s(s^2 + 4)(s^2 + 16)}{(s^2 + 1)(s^2 + 9)}$$
$$Z(s) = 4\frac{(s+2)(s+5)}{(s+2)(s+5)}$$

 $L(s) = 4 \frac{1}{(s+1)(s+4)}$ 

Also find the Faster series and Cauer II Realization of the valid LC driving point impedance function.

6. What is transmission zeros? Explain "zero shifting by partial removal of pole" with example. [1+4]

[6]



[5+3]

[3+3]

[2+3]

$\mathcal{K}$ What is transmission coefficient? What information do we get from it? Derive expression for reflection coefficient for a resistively terminated LC ladder circuit.	[2+5]
.8. Realize a system using inverting op-amp configuration with zero at $s = -2$ and pole at $s = -5$ and having high frequency gain of 2.	[3]
4%. Perform sensitivity analysis for center frequency (W <sub>o</sub> ) and quality factor (Q) of the Tow Thomas low pass filter with respect to all the resistors and capacitors present in the circuit.	[5]
A0. What is Frequency Dependent Negative Resistor? How can it be used to avoid bulky inductors in the design of your circuits? Explain with suitable examples.	[5]
M. Using heapfrag method simulate the LC ladder circuit given in question number 4 to obtain a low pass filter having passband of 6KHz and suitable element values.	[6]
*12. What is switched capacitor filter? How inverting lossy integrator, integrator and non- inverting integrator can be realized using switched capacitor? Explain with necessary diagrams and transfer functions.	[7]
J3. Draw a neat and clean circuit diagram of Tow-Thomas Low Pass Biquad filter and derive it's transfer function. Design a low pass filter using Tow-Thomas Biquad circuit which has poles at 1000±8994.03j and DC gain of 1.89. Use 0.01µF capacitor in your design.	[9]
***	

26 TRIBHUVAN UNIVERSITY INSTITUTE OF ENGINEERING **Examination Control Division** 2070 Chaitra

Exam.	Regular			
Level	BE	Full Marks	80	
Programme	BEX	Pass Marks	32	
Year / Part	IV / 1	Time	3 hrs.	

Candidates are required to give their answers in their own words as far as practicable.

Subject: - Filter Design (EX704)

Attempt All questions.

The figures in the margin indicate Full Marks.

Necessary tables are attached herewith.

Assume suitable data if necessary.

- 1. Define  $\alpha_{max}$ ,  $\alpha_{min}$  and half power bandwidth with necessary diagrams. At frequency f = 20KHz and f = 30 KHz a filter is designed to attenuate the input signal by 78 dB and 90 dB respectively. Find the amplitude of the output signal if the 30 KHz input signal has amplitude of 1V. [3+4]
- Derive an expression to calculate the order of Chebyshev low pass filter. Use this 2. formula to estimate the order of Chebyshev low pass filter having following specification:  $\alpha_{max} = 0.1 \text{ dB},$  $w_{n} = 1000 \text{ rad/s}$

$$\alpha_{\min} = 20 \text{ dB}, \quad w_s = 2500 \text{ rad/s}$$

- What is constant delay filter? What are the steps involved in designing constant delay 3. filter? Explain with necessary example.
- What is the significance of frequency transformation in filter design? How band pass 4. filter can be obtained from prototype low pass filter? Explain with example. [1+3]
- Which of the following functions are LC driving point impedance function and why? Pick 5 one of the valid LC driving point impedance and synthesize it in Foster-I and Caver-I

form: 
$$Z_1(s) = \frac{(s^2 + 1)(s^2 + 5)}{(s^2 + 2)(s^2 + 10)}$$
  $Z_2(s) = \frac{5s(s^2 + 4)}{(s^2 + 1)(s^2 + 3)}$  [2+3+3]  
 $Z_3(s) = \frac{2(s^2 + 1)(s^2 + 9)}{s(s^2 + 4)}$   $Z_4(s) = 4\frac{(s+2)(s+5)}{(s+1)(s+4)}$ 

- 6. What is transmission zeros? What are the steps involved in realizing transmission zeros of a lossless two port network? Explain with suitable example.
- 7. What is reflection coefficient? Design a third order Butterworth high pass filter using resistively terminated lossless ladder with equal termination of 1Ω. (Refer following [1+6] table).

n=2	n=3	n=4	n=5
- 0.7071068	- 0.50	- 0.3826834	- 0.809017
± j 0.7071068	± j 0.86603	± j 0.9238795	± j 0.5877852
	- 1.0	- 0.9238795	- 0.309017
	-	± j 0. 3826834	± j 0. 9510565
			-1.0

Pole Location for Butterworth Responses

8. Draw the circuit diagram and derive transfer function of Tow Thomas Biquad circuit. Design a low pass filter using Tow-Thomas Biquad circuit with poles at  $-500 \pm j$  2449.49 and dc gain of 2. The final circuit should consist capacitors of value 0.1µF. [3+5]

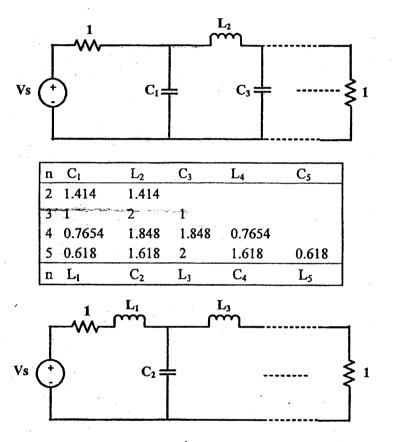
[5+3]

[6]

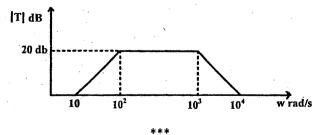
[5]

- 9. What is RC-CR transformation? Draw the circuit diagram of high pass sallen-key biquad obtained by RC-CR transformation of its low pass counterpart.
- 10. What is signal parameter sensitivity? Perform sensitivity analysis for center frequency (w<sub>o</sub>) of Sallen-Key biquad with respect to all resistors and capacitors present in the circuit. [1+4]
- 11. What is GIC? How a GIC can be used to simulate grounded inductor? Explain with necessary figures and expression.
- 12. Simulate third order Butterworth low pass filter using Leapfrog simulation. (Refer following table)

Elements values for doubly terminated Butterworth filter normalized to half power frequency of 1 rad/s



13. What is switched capacitor filter? What are its applications? Design a switched capacitor filter to realize the magnitude response given below: [2+5]



[4]

[5]

[6]

Table 1: , Pole Location for Butterworth Responses

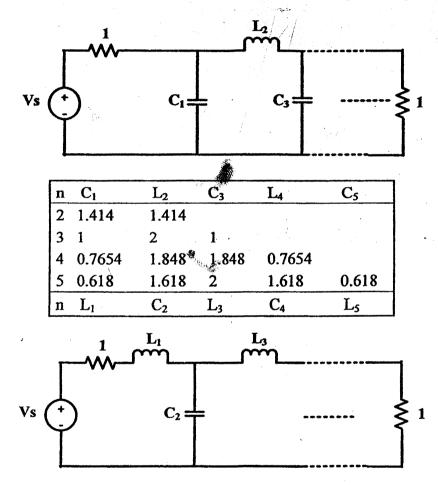
n=2	n=3	n=4	n=5
- 0.707106 ± j 0.7071068	- 0.50 ± j 0.86603	- 0.3826834 ± i 0.9238795	- 0.809017 ± j 0.5877852
	- 1.0	- 0.9238795 ± j 0. 3826834	- 0.309017 ± j 0. 9510565
			-1.0

- -

Table 2:

N.

Elements values for doubly terminated Butterworth filter normalized to half power frequency of 1 rad/s



Siller Lesign \_ Je Chaikra. Bex IV II

page- 3

26 TRIBHUVAN UNIVERSITY	Exam.		Régular	
INSTITUTE OF ENGINEERING	Level	BE	Full Marks	80
Examination Control Division	Programme	BEX	Pass Marks	32
2069 Chaitra	Year / Part	ΓV / I	Time	3 hrs.

#### Subject: - Filter Design (EX704)

- $\checkmark$  Candidates are required to give their answers in their own words as far as practicable.
- ✓ Attempt <u>All</u> questions.
- ✓ The figures in the margin indicate *Full Marks*.
- ✓ Assume suitable data if necessary.
- 1. What is the importance of Normalization and Denormalization in filter design? Derive element scaling equations. [2+5]
- 2. Derive the expression to calculate the order of Butterworth approximation for given lowpass filter specifications. Calculate the order of Butterworth low pass filter having following specification;
  - i) Passband extends from  $\omega = 0$  to  $\omega = 200$  rad/s and the attenuation in the passband should not exceed 0.1 dB.
  - ii) Stopband extends from  $\omega = 2000$  rad/s to  $\omega = \infty$  and the attenuation in the stopband should not be less than 30 dB
- 3. What is a constant delay filter? Find the transfer function of a third order Bessel Thomson response having constant delay. [2+4]
- 4. What is frequency transformation? Describe the frequency transformation from low pass to band stop filter with example.
- 5. Which of the following functions are LC driving point impedance function and why? [4+3]  $s(s^2 + 4) = s(s^2 + 1)(s^2 + 0)$

$$Z(s) = \frac{3(s + 4)}{(s^2 + 9)(s^2 + 16)}, \quad Z(s) = \frac{3(s + 1)(s + 9)}{(s^2 + 4)(s^2 + 16)}$$

$$Z(s) = \frac{s(s^2 + 4)}{2(s^2 + 1)(s^2 + 9)}, \quad Z(s) = \frac{2(s + 1)(s + 3)}{(s + 2)(s + 4)}$$

Also find the Cauer II realization of the valid LC driving point impedance function.

- 6. What is "zero shifting by partial removal of pole"? Explain with example. Also mention its importance in two port network synthesis.
- 7. What is transmission coefficient? What information do you get from the transmission coefficient? Design a second order Butterworth low pass filter using lossless ladder with equal termination of  $1\Omega$  i.e. $R_1 = 1\Omega$  and  $R_2 = 1\Omega$  (Refer Table 1) [1+1+5]
- Draw the circuit diagram of Tow thomas biqual low pass filter and derive its transfer function. Design a second order low pass filter using Tow Thomas biquad circuit having poles at -750 ± j 661.44 and dc gain of 2. Use capacitor of value 0.01μF in your design.

[8]

[4+2]

[5+3]

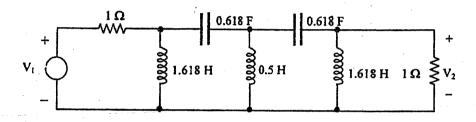
[4]

9. Design the following transfer function using inverting op-amp configuration.

$$T(s) = 7 \frac{S + 400}{S + 200}$$

You are not allowed to use inductors in the design.

- 10. What do you understand when the sensitivity of y with respect to x is equal to -3? Perform sensitivity analysis for Quality factor Q of the Tow Thomas low pass filter with respect to all the resistors and capacitors present in the circuit.
- 11. What is generalized impendance converter (GIC)? How can you simulate the grounded incuctor in the passive filter using GIC? Explain The following circuit is a high pass filter having half power frequency of 1 rad/sec. Design a high pass filter having half power frequency of 4.5 kHz by active simulation of inductors. In your final circuit the largest (capacitance should be 0.1 μF.



12. What is a switched capacitor filter? What are its applications? How can you simulate a resistor using switched capacitor? Explain with necessary derivation.

		1	
n = 2	n = 3	n = 4	n = 5
-0.7071068	-0.50	-0.382684	-0.809017
±j 0.7071068	±j 0.86603	±j 0.9238795	±j 0.5877852
	-1.0	-0.9238795	-0.309017
		±j 0.3826834	±j 0.9510565
			-1.0

 Table 1: Pole Location for Butterworth Responses

[4]

[1+4]

[3+3]

P.12

31 TRIBHUVAN UNIVERSITY INSTITUTE OF ENGINEERING Examination Control Division 2064 Poush

Exam.	Regular/Back		
Level	BE	Full Marks	80
Programme	BEX	Pass Marks	32
Year / Part	III / II	Time	3 hrs.

#### Subject: - Filter Design

✓ Candidates are required to give their answers in their own words as far as practicable.

✓ Attempt <u>All</u> questions.

✓ The figures in the margin indicate Full Marks.

✓ <u>Necessary figures and tables are attached herewith.</u>

✓ Assume suitable data if necessary.

1. The magnitude squared function of Chebyshev approximation is given as:

[4+2+4]

[10]

[8]

[8]

[8]

 $\left|T_{n}(j\omega)\right|^{2} = \frac{1}{1 + \varepsilon^{2}C_{n}^{2}(\omega)}$ 

a) Derive an expression to calculate the required order for given low pass filter specifications.

b) Calculate the required order for following low pass specifications.  $\alpha_{max} = 0.5 \text{ dB}, \quad \alpha_{min} = 14 \text{ dB}, \quad \omega_p = 1200 \text{ rad/s}, \quad \omega_s = 1800 \text{ rad/s}$ 

- c) Prove that the locus of poles of Chebyshev approximation is ellipse.
- 2. Which o the following functions are LC-driving point impedances? Explain with reason. [4]

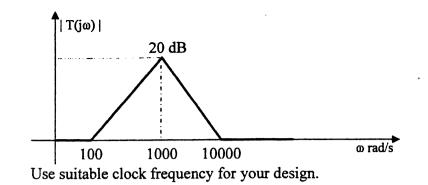
$$Z_1(s) = \frac{s^2 + 20s^3 + 64s}{s^4 + 34s^2 + 225}, \quad Z_2(s) = \frac{s^4 + 9s^2 + 8}{s^3 + 4s}$$

Synthesize one of the realizable impedance using Cauer-I and Cauer-II method. [3+3]

3. For  $R_1 = R_2 = 1\Omega$ , obtain a lossless ladder to realize the following transmission coefficient: [10]

$$t(s) = \frac{2(s^2 + 1)}{3s^3 + 4s^2 + 3s + 2}$$

- 4. Draw the neat diagram of Sallen-Key low pass filter and derive the transfer function. Design a fourth order Butterworth filter (refer Table 1) using cascade of two Sallen-Key circuits using design-1 and design-2 respectively. Your final circuit must have cutoff frequency of  $\omega_0 = 4000$  rad/s and capacitances of 0.1 µF to 0.001 µF.
- 5. Define bandwidth,  $\alpha_{max}$ ,  $\alpha_{min}$  and roll of with necessary diagram. At frequency f = 15 kHz and f = 20 kHz a filter is designed to attenuate the input signal by 78 dB and 90 dB respectively. Find the amplitude of the output signal if the 15 kHz input has amplitude of 500 mV.
- 6. What is the importance of frequency transformation in filter design? Use frequency transformation to find the bandstop filter assuming suitable lowpass prototype.
- Discuss single parameter and multiparameter sensitivities. Perform the sensitivity analysis of Sallen-Key lowpass filter.
- 8. What is frequency dependent negative resistor (FDNR)? How FDNR helps us to avoid the use of inductor in filter design? Explain with suitable example. [8]
- 9. What is switched capacitor filter and what are the limitations? Design a switched capacitor MOS filter to realize the magnitude response given in attached figure.



**Table 1:**Pole Locations for Butterworth Responses

<i>n</i> = 2	<i>n</i> = 3	<i>n</i> = 4	<i>n</i> = 5
- 0.7071068	- 0.50	- 0.3826834	- 0.809017
± j 0.7071068	± j 0.86603	± j 0.9238795	± j 0.5877852
	- 1.0	- 0.9238795	- 0.309017
		± j 0.3826834	± j 0.9510565
			- 1.0

\*\*\* The End \*\*\*

TRIBHUVAN UNIVERSITY 31 INSTITUTE OF ENGINEERING

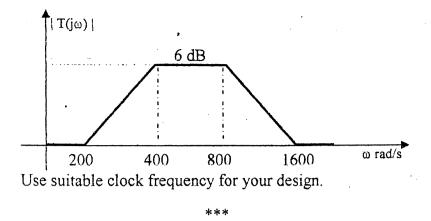
**Examination Control Division** 2064 Shrawan

Exam.	Back		
Level	BE	Full Marks	80
Programme	BEX	Pass Marks	32
Year / Part	III /· II	Time	3 hrs.

		Subject: - Filter Design
	✓ ✓ ✓ ✓ ✓	Candidates are required to give their answers in their own words as far as practicable. Attempt <u>All</u> questions. The figures in the margin indicate <u>Full Marks</u> . <u>Necessary table is attached herewith.</u> Assume suitable data if necessary.
-		
	1.	Define bandwidth, transition width, $\alpha_{max}$ , $\alpha_{min}$ and roll off. [6]
-	2.	What are the major properties of RC driving point impedance functions? $[4+2+3+3]$
		$Z_1(s) = \frac{s^2 + 4s + 3}{s^2 + 8s + 12}$ , and $Z_2(s) = \frac{s^2 + 8s + 12}{s^2 + 4s + 3}$
		Determine which of the above impedance function is valid RC driving point impedance? Then realize it in Foster series and RC ladder form.
	3.	Explain zero shifting by partial removal of pole with a suitable example. [6]
	4.	Derive relation to estimate the order n of inverse Chebyshev approximation. Use this formula to estimate the order of inverse Chebyshev for following specifications: [4+3+5]
		$\begin{array}{ll} \alpha_{max} = \alpha_p = 1 \ dB & \alpha_{min} = \alpha_s = 16 \ dB \\ \omega_p = 1000 \ rad/s & \omega_s = 1600 \ rad/s \end{array}$
		Determine the pole locations and plot it.
	5.	Starting from a second order all pole transfer function $t(s) = \frac{a_0}{s^2 + a_1 s + a_0}$ , derive the
-		constant delay second order filter. [8]
	6.	How can you transform given low pass filter into a bandpass filter? Explain with example. [6]
	7.	Draw the complete circuit of Sallen Key low pass biquad filter and derive the transfer function. Design third order lowpass Butterworth filter at $f_0 = 3$ kHz using Sallen and Key circuit. Your final circuit must contain practically realizable values. Perform gain compensation if necessary. [6+6]
	8.	Design a lowpass filter using the Leapfrog simulation method. The prototype is given in figure below, having half-power frequency of 1.0 rad/s. [10]
		+
		$V_1$ $V_2$ $V_2$ $V_2$ $V_2$

In your final design the half-power frequency is to be 1.6 kHz, and all elements should be in a practical range of values.

9. Design a switched capacitor MOS filter to realize the magnitude response given below:



n=2	n=3	n = 4	n=5
- 0.7071068	- 0.50	- 0.3826834	- 0.809017
± j 0.7071068	± j 0.86603	± j 0.9238795	$\pm i 0.5877852$
	- 1.0	- 0.9238795	- 0.309017
		± j 0.3826834	± j 0.9510565

[8]

31 TRIBHUVAN UNIVERSITY INSTITUTE OF ENGINEERING Examination Control Division 2070 Magh

Exam.	Old Back (2065 & Earlier Batch)				
Level	BE	Full Marks	80		
Programme	BEX	Pass Marks	32		
Year / Part	III / II	Time	3 hrs.		

## Subject: - Filter Design (EG675EX)

- $\checkmark$  Candidates are required to give their answers in their own words as far as practicable.
- ✓ Attempt <u>All</u> questions.

- The figures in the margin indicate <u>Full Marks</u>.
- ✓ Assume suitable data if necessary.
- 1. a) What are the differences between ideals and practical filter? Describe the concept of  $\alpha_{\rm p}$ and  $\alpha_s$  with diagrams. [2+2] b) Derive element scaling equations. What is the importance of scaling? Explain. [6] 2. a) What are the properties of Butterworth approximation? What are its advantages and disadvantages compared with other approximation methods? Explain. [2+2]b) Find the order of Butterworth low pass filter and plot its pole-zero locations which satisfies the following specifications:  $\alpha_{max} = 1 \text{ dB}$ ,  $\alpha_{min} = 12 \text{ dB}$ ,  $\omega_p = 1000 \text{ rad/s}$ ,  $\omega_s = 1000 \text{ rad/s}$ 2000 rad / s [6] 3. a) Define positive real function. What are the properties of RC impedance function? Explain. [6] b) Realize the given function below using faster I method [5]  $Y(S) = \frac{(S^2 + 1)(S^2 + 5)(S^2 + 20)}{s(S^2 + 2)(S^2 + 10)}$ 4. What is zero-shifting by partial pole removal? Explain with example. [4] 5. a) Find the relationship between transmission coefficient and reflection coefficient in case of doubly terminated lossless two port network. [4] b) Give the reflection coefficient,  $\rho(s)$  below, relaize the doubly terminated lossless two port with resistances of 1 Ohm each.  $\rho(S) = \frac{S^3}{S^3 + 2s^2 + 2s + 1}$ . [5] 6. Draw the circuit diagram of low Thomas biquad circuit and derive its transfer function. Design a second order lowpass filter using Tow Thomas biquad circuit with poles  $-2000\pi \pm j4852.58$  and a dc gain of 2. In your final design, use capacitor of  $0.01\mu$ F. [4+6] 7. a) Define single parameter and multi-parameter sensitivity. Why sensitivity analysis is important in filter design? [2+2]b) Perform the sensitivity analysis of Tow Thomas Biquad circuit. [5]
- What is Generalized Impedance Converter (GIC)? Discuss the active simulation of grounded inductor with example. [2+8]
- 9. What is switched capacitor filter? Realize the switched capacitor circuit of integrator, investing summer, lossy integrator and inverting integrator. [7]

31 TRIBHUVAN UNIVERSITY Exam. **Regular / Back** INSTITUTE OF ENGINEERING BE **Full Marks** 80 Level 3 Examination Control Division BEX 32 Programme **Pass Marks** 2067 Mangsir Year / Part III / II 3 hrs. Time Subject: - Filter Design Candidates are required to give their answers in their own words as far as practicable. Attempt All questions. The figures in the margin indicate Full Marks.

Assume suitable data if necessary.

1

2.

What are the properties of RC admittance function? Determine whether the following functions are RC [12] admittance functions or not?

$$Y(s) = \frac{s^3 + 3s}{s^4 + 5s^2 + 4} \qquad \qquad Y(s) = \frac{s^2 + 4s + 3}{s^2 + 2s} \qquad \qquad Y(s) = \frac{(s+1)(s+3)}{(s+2)(s+4)}$$

Realize one of the valid RC admittance function using Foster parallel and Cauer II method.

Draw the neat and clean circuit diagram of Tow Thomas biquad circuit and derive the low-pass transfer [12] function. How can you obtain highpass response from Tow Thomas biquad circuit? Explain with necessary derivations. Using Tow Thomas biquad circuit realize the following transfer function

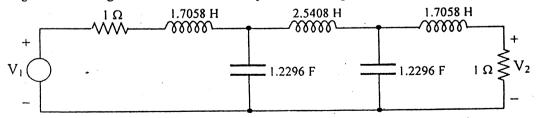
$$T(s) = \frac{2000}{s^2 + 500s + 1000000}$$

3 Derive the expression to estimate the order (n) of Inverse Chebyshev approximation. Use this formula to [8] estimate the order of Chebyshev filter for following specifications:

 $\omega_p = 1000 \ rad/s$   $\omega_s = 1500 \ rad/s$ 

 $\alpha_n = 1.0 \quad dB \qquad \alpha_s = 15.0 \quad dB$ 

- , 4 Define the terms: pass-band, stop-band, half-power point, roll-off, insertion-loss and insertion-gain with [8] necessary diagrams.
- 5. What are the properties of lossless two port network? If a pole is removed partially from given impedance [8] function, what is the effect on all poles and zeros in given impedance function? Explain with example.
- 6. What are the characteristics of active filter? Realize an active filter using inverting op-amp <sup>[8]</sup> configuration with zero at 8, pole at 4 and dc gain of 2.
- 7 What is sensitivity? Compare the sensitivity of active vs. passive filter. Perform sensitivity analysis of [8] Tow Thomas biquad lowpass filter.
- 8. Following circuit shows the passive lowpass filter having normalized bandwidth. Design a lowpass filter ......[8]... using FDNR having bandwidth of 4 kHz. In your final design all elements should be in practical range.



What is switched capacitor filter? How a resistor can be simulated using switched capacitor? Explain. [8] Also draw the switched capacitor equivalent circuit of the Summing inverter and Non-inverting integrator.

#### 31 TRIBHUVAN UNIVERSITY INSTITUTE OF ENGINEERING Examination Control Division 2066 Magh

Exam.	[	Regular/Back	******************
Level	BE	Full Marks	80
Programme	BEX	Pass Marks	32
Year / Part	III / II	Time	3 hrs.

#### Subject: - Filter Design

- ✓ Candidates are required to give their answers in their own words as far as practicable.
- ✓ Attempt <u>All</u> questions.
- The figures in the margin indicate *Full Marks*.
- Necessary tables are attached herewith.
- ✓ Assume suitable data if necessary.
- 1. What are the advantages of active filter over passive filter? Realize a bilinear transfer function with zero at 3, pole at 9 and high frequency gain of unity using inverting op-amp configuration.
- 2. Derive the element scaling equations. What is the importance of normalization in filter design? Explain with example.

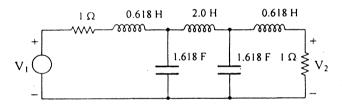
3. Synthesize the following impedance function in Foster parallel and Cauer II form.

$$Z(c) = \frac{6s^4 + 54s^2 + 48}{s^5 + 19s^3 + 48s}$$

A. Realize a two port LC ladder circuit which is defined by following impedances:

 $Z_{21} = \frac{s^2}{s(s^2 + 10)}$  and  $Z_{11} = \frac{s^2 + 5}{s(s^2 + 10)}$ 

5. Following circuit is a fifth order Butterworth lowpass filter at normalized frequency. From given circuit obtain a highpass filter having half power frequency of 10 KHz using simulated inductors.



- 6 Draw the circuit diagram of multiple feed-back (MFB) lowpass biquad filter, and derive its transfer function. Design the second order Butterworth lowpass filter having half power frequency of 10 KHz using MFB biquad circuit. In your final circuit, the largest capacitance should be  $0.1 \ \mu\text{F}$ .
- 7. Define sensitivity? What is single parameter and multiparameter sensitivity? Why passive filters are less sensitive than active filters? Explain. Perform sensitivity analysis of RLC lowpass filter.
- [8]

[8]

[8]

[12]

[8]

[8]

[8]

[12]

[8]

- 8. From a doulby terminated fourth order Butterworth lowpass filter, design a lowpass filter having half power frequency of 4000 rad/sec using active simulation of inductors.
- 9. What is switched capacitor filter? How can you simulate a resistor and invert a signal using switched capacitor? Explain with necessary derivations.

***	
-----	--

Table	1:	Pole	locations	for	Butterworth Response
-------	----	------	-----------	-----	----------------------

<i>n</i> = 2	<i>n</i> = 3	<i>n</i> = 4
- 0.7071068 ± j 0.7071068	$-0.50 \pm i 0.86603$	- 0.3826834 ± j 0.9238795
	- 1.0	- 0.9238795 ± j 0.3826834

#### Table 2: Elements of 4<sup>th</sup> order Butterworth lowpass ladder circuit

ſ	$R_1 = 1 \Omega$	$L_1 = 0.7654 H$	$C_2 = 1.848 \text{ F}$	$L_3 = 1.848 H$	$C_4 = 0.7654 F$	$R_2 = 1 \Omega$
- 5						the second se

31 TRIBHUVAN UNIVERSITY INSTITUTE OF ENGINEERING Examination Control Division 2065 Chaitra

Exam.	Regular/Back			
Level	BE	Full Marks	80	
Programme	BEX	Pass Marks	32	
Year / Part	III/II	Time	3 hrs.	

#### Subject: - Filter Design

- $\checkmark$  Candidates are required to give their answers in their own words as far as practicable.
- ✓ Attempt <u>All</u> questions.
- The figures in the margin indicate <u>Full Marks</u>.
- ✓ Assume suitable data if necessary.
- 1. What is scaling in filter design? Why is it necessary? Derive the expression to determine the new [8] value of circuit elements while applying magnitude and frequency scaling.
- 2. Derive an expression to calculate the required order for given low pass specifications using [12] inverse Chebyshev approximation. Using your expression calculate the order of inverse Chebyshev filter for following specifications:

$\alpha_{\rm max} = 0.5 \ \rm dB,$	$\alpha_{\min} = 15 \text{ dB}$
$\omega_p = 1000 \text{ rad/s},$	$\omega_s = 2000 \text{ rad/s}$

Also show pole, zero locations.

- 3. Which of the following functions are LC driving point impedance function and why? Explain. [8] Z<sub>1</sub>(s) = s<sup>4</sup> + 20s<sup>2</sup> + 64 / s<sup>4</sup> + 25s and Z<sub>2</sub>(s) = s<sup>5</sup> + 20s<sup>3</sup> + 64s / s<sup>4</sup> + 10s<sup>2</sup> + 9 Pick one of the valid LC impedance and synthesize it in foster parallel form.
  4. What is the importance of frequency transformation in filter design? How bandstop filter can be [8] obtained from suitable low pass prototype? Explain.
  5. Design an active filter to realize the bilinear transfer function with zero at 1kHz note at 12kHz [9]
- 5. Design an active filter to realize the bilinear transfer function with zero at 1kHz, pole at 12kHz [8] and high frequency gain of 20dB.
- 6. Draw the neat and clean diagram of Tow-Thomas lowpass biquad filter, and derive the transfer [12] function. Design a low pass filter using Tow-Thomas biquad which has poles at -450±893.03j and dc gain of 1.5. Your final circuit should contain practically realizable elements.
- 7. Define sensitivity, and explain the importance of sensitivity analysis in filter design. Perform [8] sensitivity analysis of Tow Thomas lowpass biquad filter.
- 8. What is Frequency Dependent Negative Resistor? How can it be used to avoid use of inductor in [8] filter circuit? Explain with suitable example.
- 9. What is switched capacitor filter? Design a switched capacitor filter to realize the transfer [8] function:

 $T(S) = \frac{(s+200)(s+800)}{(s+400)^2}$ 

31 TRIBHUVAN UNIVERSITY INSTITUTE OF ENGINEERING Examination Control Division 2065 Kartik

Exam.		Back	
Level	BE	Full Marks	80
Programme	BEX	Pass Marks	32
Year / Part	Ш/Ш	Time	3 hrs.

# Subject: - Filter Design

- $\checkmark$  Candidates are required to give their answers in their own words as far as practicable.
- ✓ Attempt <u>All</u> questions.
- The figures in the margin indicate <u>Full Marks</u>.
- ✓ Assume suitable data if necessary.

The magnitude squared function of Butterworth filter is given as: (5+3+2+4+6)

$$\left|T_n(j\boldsymbol{\omega})\right|^2 = \frac{1}{1 + (\omega / \omega_0)^{2n}}$$

1.

- a. Derive an expression to calculate the required order for given low pass filter specifications.
- b. Using this expression calculate the required order for following low pass specifications.  $\alpha_{max} = 1 \text{ dB}, \qquad \alpha_{min} = 10 \text{ dB} \qquad \omega_p = 1000 \text{ rad/s} \qquad \omega_s = 2000 \text{ rad/s}$
- c. Calculate half power frequency.
- d. Plot pole-zero location and determine the transfer function.
- e. Realize the transfer function using Sallen-Key circuit.
- 2. Find an LC ladder to realize the following impedances simultaneously.

$$Z_{11} = \frac{s^2 + 5}{s(s^2 + 10)}$$
, and  $Z_{21} = \frac{Ks^2}{s(s^2 + 10)}$ 

- 3. To obtain higher order active filters in filter design, instead of using cascaded biquads, why is it [10] necessary to simulate LC ladder circuits? Explain leapfrog simulation of LC ladders with suitable example.
- Define passband, stopband and transition band with necessary diagram. A wide-band input signal [8] of amplitude 100 mV is applied to the filter. In the stopband, the signal components at output of filter must be no larger than 50 μV. Determine the required stopband attenuation α of the filter in dB.
- 5. What is positive real function? Discuss the properties of LC driving point impedance function [8] with suitable example.
- 6. Compare active filter with passive filter. Design an active filter using non-inverting op-amp [8] configuration with following transfer function:

$$T(s) = \frac{s+8}{s+2}$$

7. Draw the neat and clean diagram of multiple feedback (MFB) lowpass biquad circuit and derive [8] the transfer function. Design a MFB biquad for the following transfer function:

$$T(s) = \frac{1}{s^2 + 1.2s + 1}$$

8. Define sensitivity. What is its importance in filter design? Compute the sensitivity expression for [8] cutoff frequency and quality factor of RLC lowpass filter.

[20]

[10]

# 31 TRIBHUVAN UNIVERSITY INSTITUTE OF ENGINEERING Examination Control Division 2063 Kartik

Exam.	Regular/Back			
Level	BE	Full Marks	80	
Programme	BEX	Pass Marks	32	
Year / Part	III / II	Time	3 hrs.	

. 8

[4+3+3]

[3+5]

[8]

[6]

[6]

### Subject: - Filter Design

Candidates are required to give their answers in their own words as far as practicable.

Attempt <u>All</u> questions.

The figures in the margin indicate *Full Marks*.

Assume suitable data if necessary.

1. Derive the relation to calculate the order n of low-pass Butterworth approximation. Using this formula calculate the order for following low-pass specifications: [4+3+3+2]

 $\alpha_{max} = \alpha_p = 1 \text{ dB} \qquad \qquad \alpha_{min} = \alpha_s = 12 \text{ dB}$  $\omega_p = 1000 \text{ rad/s} \qquad \qquad \omega_s = 2000 \text{ rad/s}$ 

Also determine transfer function and plot pole locations.

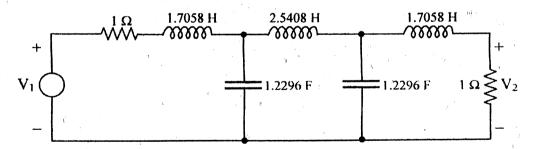
 Draw the complete circuit of Tow Thomas biquad low-pass filter and derive its transfer function. Using this circuit realize the second order low pass filter with poles -2000 ± j3464.102 and dc gain of 2.5. In your final circuit capacitor should be 0.01 μF.

3. Which of the following functions are LC driving point impedance function and why?

$$Z_1(s) \frac{s^5 + 20s^3 + 64s}{s^4 + 34s^2 + 225}$$
,  $Z_2(s) = \frac{s^4 + 9s^2 + 8}{s^3 + 4s}$ , and  $Z_3(s) = \frac{s^3 + 13s^2 + 44s + 32}{s^3 + 8s^2 + 12s}$ 

Pick one of the valid LC impedance and synthesize it in foster parallel, as well as LC ladder form.

- 4. What are the properties of lossless two-port networks? How zeroes of transmission can be realized in two port network? Show with suitable example.
- 5. The following circuit is a fifth order Chebyshev lowpass filter with a 0.5 dB ripple, normalized so that the 3-dB bandwidth is 1.0 rad/s.



Realize this using FDNR such that the half power bandwidth is 1432.5 Hz. Your final circuit should contain practically realizable elements.

- 6. What are the characteristics of ideal filter? Compare the characteristics of ideal filter with that of practical filter. [6]
- 7. What do you mean by frequency transformation? Why it is necessary? Explain with example.
- 8. What are the properties of Bessel Thomson response? How can you design constant delay filter? [6]
- 9. Why sensitivity analysis is important in filter design? Show how changes in each capacitors  $C_i$  affect the filer parameters  $\omega_0$  and Q in Tow Thomas biquad circuit. [6]
- 10. What is switched capacitor filter, and where it is used? How inverting lossy integrators and noninverting can be realized using switched capacitor?

31/5-19 TRIBHUVAN UNIVERSITY INSTITUTE OF ENGINEERING Examination Control Division 2062 Bhadra

Exam.	Regular / Back			
Level	BE	Full Marks	80	
Programme	BEX	Pass Marks	32	
Year / Part	III / II	Time	3 hrs.	

- Subject: Filter Design
- $\checkmark$  Candidates are required to give their answers in their own words as far as practicable.
- ✓ Attempt <u>All</u> questions.
- ✓ The figures in the margin indicate *Full Marks*.
- ✓ Assume suitable data if necessary.
- 1. Derive element scaling equations. Explain the importance of scaling in filter design.
- 2. Discuss the properties of positive real function with suitable examples.
- 3. Determine whether the following functions are RC driving point admittance functions or not, [10] state with reason.

$$Y(s) = \frac{(s+1)(s+4)}{s(s+2)}$$
 and  $Y(s) = \frac{3(s+1)(s+4)}{(s+3)(s+6)}$ 

Pick one of the valid RC admittance function and realize it in parallel Foster form, as well as RC ladder form.

4. Synthesize the two port network whose parameters are defined as:

$$Z_{22} = \frac{2s^2 + 1}{s(s^2 + 2)}$$
, and  $Z_{21} = K \frac{s^2 + 4}{s(s^2 + 2)}$ 

5. Compare Butterworth approximation with inverse Chebyshev approximation.

6. Derive the expression to calculate the order (n) of Butterworth approximation. And using this expression, calculate the order of Butterworth filter for following low pass specifications:

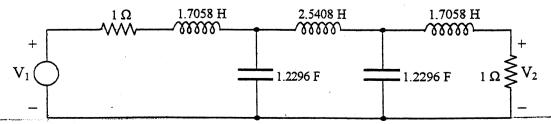
 $\alpha_{\max} = \alpha_p = 1 \quad dB$   $\alpha_{\min} = \alpha_s = 20 \quad dB$   $\omega_p = 1000 \quad rad/s$   $\omega_s = 2000 \quad rad/s$ 

Show the pole locations, and determine the transfer function.

7. Derive the transfer function of Tow Thomas biquad circuit (lowpass). Then design a second [10] order lowpass filter using Tow Thomas biquad with poles  $-4000 \pm j 9165.1514$  and a dc gain of 2. In your final circuit capacitor value should be within 0.1  $\mu$ F to 0.001  $\mu$ F.

8. Define sensitivity. Perform the sensitivity analysis of Tow Thomas biquad lowpass filter.

- 9. What is switched capacitor filter? How can you realize summing integrator and lossy [6] integrator using switched capacitor? Explain with necessary diagrams.
- 10. The following circuit is the lowpass filter having half power bandwidth of 1.0 rad/s.



Realize above filter using FDNR, such that the half power bandwidth is 5 kHz. Your final circuit should contain practically realizable values.

[8]

[8]

[6]

[6]

[8]

[6]

[12]

31/2-17 TRIBHUVAN UNIVERSITY INSTITUTE OF ENGINEERING Examination Control Division 2062 Jestha

Exam.	Back			
Level	B.E.	Full Marks	80	
Programme	BEX	Pass Marks	32	
Year / Part	Ш/П	Time	3 hrs.	

[8]

[9]

[8]

[8]

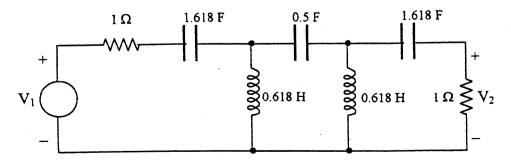
[5]

	1.1.1.1	Subject: - Filter Design	
$\checkmark \checkmark \checkmark \checkmark$	Ati Th	ndidates are required to give their answers in their own words as far as practicable. Tempt <u>All</u> questions. e figures in the margin indicate <u>Full Marks</u> . sume suitable data if necessary.	-
1.	a)	Define half-power point, bandwidth, roll-off, pass-band and stop-band with necessary diagrams.	[:
	b)	What are the properties of lossless driving point impedance function? Explain with examples.	[6
2.	a)	Identify the following driving point impedance. Then synthesize using foster series and foster parallel method.	[8
		$Z(s) = \frac{s^5 + 6s^3 + 8s}{s^4 + 4s + 3}$	
	b)	Express impedance parameters in terms of admittance parameters.	[5
3.	a)	Distinguish between Butterworth approximation and Elliptic approximation.	[6
	b)	Derive the expression to estimate the order (n) of Inverse Chebyshev approximation. Use this formula to extimate the order of Inverse Chebyshev for following specifications:	[12
		$\omega_p = 1000 \text{ rad/s} \qquad \qquad \omega_s = 1500 \text{ rad/s} \\ \alpha_{max} = \alpha_p = 0.5 \text{ dB} \qquad \qquad \alpha_{min} = \alpha_s = 22 \text{ dB}$	
		Determine the pole locations and transfer function.	
4.	a)	Design a second order lowpass filter using Tow Thomas biquad circuit with poles	

- 0.01µF.
- b) What is leapfrog simulation of passive filter? Explain with a suitable example.

 $-2000 \pm 4582.58$  and a dc gain of 2. In your final design capacitor value should be

5. a) Realize the following passive filter be active simulation of grounded inductors.



Use frequency scaling factor  $k_f = 2000$  and also perform the magnitude scaling to get practically realizable element values in your final circuit.

- b) What is switched capacitor filter? What is significance of MOS switching frequency in switched capacitor filter? Explain with a suitable example.
- c) Define single parameter sensitivity. Why sensitivity analysis is necessary?

31/5-27 TRIBHUVAN UNIVERSITY INSTITUTE OF ENGINEERING Examination Control Division 2061 Bhadra

1.1

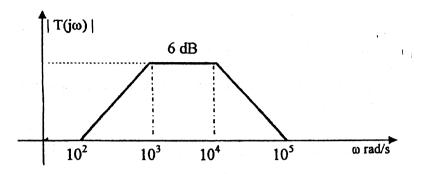
į

Exam.	[	Regular / Back	, , , , , , , , , , , , , , , , , , ,
Level	B.E.	Full Marks	80
Programme	BEX	Pass Marks	32
Year / Part	III / II	Time	3 hrs.

Subject: - Filter Design	
Candidates are required to give their answers in their own words as far as practicable. Attempt <u>All</u> questions. The figures in the margin indicate <u>Full Marks</u> . Assume suitable data if necessary.	- - -
. a) Distinguish between magnitude scaling and frequency scaling? What is the significance of scaling in filter design?	
b) Show the difference between LC and RC driving point impedance function with examples?	-
a) Identify the following driving point impedance. Then synthesize using Cauer I and Cauer II method. $Z(s) = \frac{s^4 + 40s^2 + 144}{s^3 + 16s}$	
/	
Derive the expressions to calculate admittance parameters in terms of impedance parameters.	
a) How can you design a constant delay filter? Explain.	
<ul> <li>b) Derive the expression to calculate the order (n) of Chebyshev approximation. And using this formula, calculate the order of Chebyshev filter for following lowpass          / specifications:</li> </ul>	[]
$ \omega_p = 1 \text{ rad/s} \qquad \qquad \omega_s = 1.8 \text{ rad/s} \\ \alpha_{max} = \alpha_p = 0.5 \text{ dB} \qquad \qquad \alpha_{min} = \alpha_s = 20 \text{ dB} $	
Show pole locations and determine the transfer function.	
a) Design a third order lowpass Butterworth (Refer table 1) filter using Sallen-Key biquad with ( $\omega_0 = 3000$ rad/s. Perform gain compensation if necessary. Choose the	Ľ,
capacitor values between 0.1 $\mu$ F to 0.001 $\mu$ F. by Define generalized impedance converter. Explain the active simulation of grounded	[]
/ inductor in filter design.	
a) Realize the following lowpass filter using FDNR (frequency dependent negative resistor).	
1 Ω 0.7654 H 1.8485 H	
++	

Given passive filter is designed at normalized frequency. So perform frequency scaling to make  $\omega_0 = 1000$  and finally your circuit should contain practically realizable values.

b) Design a switched capacitor filter to realize the magnitude response given below.



Use suitable MOS switching frequency.

# Table 1:

Pole Locations for Butterworth Responses

n=2	n=3	n=4	n = 5	<i>n</i> = 6
- 0.7071068	- 0.50	- 0.3826834	- 0.809017	- 0.258819
± j 0.7071068	± j 0.86603	±j0.9238795	±j0.5877852	± j 0.9659258
	- 1.0	- 0.9238795	- 0.309017	- 0.7071068
•		±j0.3826834	±j0.9510565	±j0.7071068
			- 1.0	- 0.9659258
				± j 0.2588190

\*\*\*

[10]

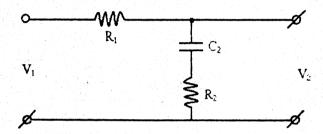
31/5-14 TRIBHUVAN UNIVERSITY INSTITUTE OF ENGINEERING Examination Control Division 2060 Bhadra

Exam.	Regular / Back		
Level	B.E.	Full Marks	• 80
Programme	BEX	Pass Marks	32
Year / Part	Ш/П	Time	3 nrs

[4-4]

# Subject: - Filter Design

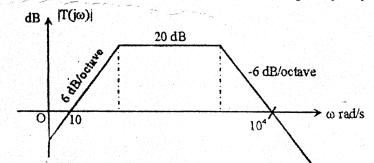
- $\checkmark$ . Candidates are required to give their answers in their own words as far as practicable.
- ✓ Attempt <u>All</u> questions.
- The figures in the margin indicate <u>Full Marks</u>.
- Necessary tables are attached herewith.
- ✓ Assume suitable data if necessary.
- a) Distinguish among the terms: cut off frequency (ω<sub>c</sub>), half-powerpoint (ω<sub>hp</sub>), centre frequency (ω<sub>o</sub>) clearly with neat diagrams.
  - b) For the given circuit below, find transfer function T(S). Also plot the magnitude and phase response indicating the location of poles and zeros. [2+2+2+1]



- a) What are the properties of LC circuit? Show that Z(S) is the ratio of the even by odd function or odd by even function in LC circuit. [3-3]
- b) Find the expression for Z-parameters in terms of Y-parameters? What do you mean by residue condition? Explain. [5+3]
- 3. a) Realize the following function using Cauer-I and Cauer-II method.

$$F(S) = \frac{4S^2 + 16S + 12}{S^2 + 8S + 12}$$

- b) Explain Chebyshev approximation for low pass filter and derive expression for the order of filter (n). [10]
- 4. a) Define single parameter and multiparameter sensitivities? What is its significance in filter design? Also, explain, what do you mean by gain allocation? [2+2+2+2]
  - b) Design a 4<sup>th</sup> order lowpass filter, implemented by using active leapfrog method with the half power point being 20,000 rad/sec. [10]
- 5. a) For the asymptotic bode plot shown in figure below, find T(S) and realize it by using switched capacitor MOS filter. Choose reasonable clock frequency of your own. [10]



b) What is Antoniou GIC? Find expression for  $Z_{11}$  and explain how you can simulate floating inductor using GIC. [1+5+4]

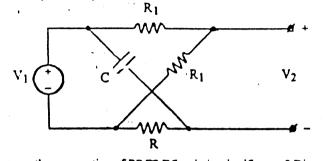
#### INSTITUTE OF ENGINEERING Institute of Engineering Institute of Engineering Institute of Engineering Institute of Engineering

Level	B.E.	Full Marks	80
Programme	BEX	Pass Marks	32
Year / Part	<u>m/n</u>	Time	3 hrs.

# Subject: - Filter Design

Candidates are required to give their answers in their own words as far as practicable.

- ✓ Allempt <u>All</u> questions
- The figures in the margin indicate <u>Full Marks</u>.
- Necessary figures are attached herewith.
- ✓ Assume suisable dasa if necessary.
  - a) What do you mean by insertion loss? Compare active and passive filter. What are the basis of their selection? Which do you prefer? Give reasons. [1+4+1]
    - b) For the circuit shown in figure below, determine the transfer function, show pole-zero locations and plot magnitude and phase response. [2+2+4]



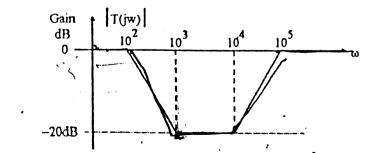
- 2. a) Define PRF. What are the properties of PRF? What is its significance? Discuss. [1+3+1]
  - b) Realize the given function Z(S) using Cauer-1 and Cauer-11 method, where

$$\mathcal{Z}(\mathbf{x}) = \frac{2S^5 + 12S^3 + 16S}{S^4 + 4S^2 + 3}$$

3

The residence of the providence of

- a) Define loss-less two port networks. Explain its properties. What do you mean by private and transmission poles? [1+2+2]
  - b) A voltage of 200 < 0° V is applied at terminal pair 1 with terminal pair 2 open, results in current I<sub>1</sub> = 20 < 0° A and V<sub>2</sub> = 50 < 0°. The same voltage is applied to terminal pair 2, with terminal pair 1 open, results in I<sub>2</sub> = 40 < 0° and V<sub>1</sub> = 80 < 0°. (i) Find impedance matrix, (ii) the loop equation for this network and (iii) what will be the voltage across a 20Ω resistor connected across terminal pair 2 if a 100 < 0° volt source is connected across terminal pair 1</p>
- a) Discuss Chebyshev approximation in filter design. Make comparison between Butterworth, Checyshev, Inverse Chebyshev and elliptic filter with neat diagrams.
  - b) Design second order Butterworth filter using Sallen key biquad and perform gain allocation if needed. Use  $\omega_0 = 2000\pi$  rad/s and  $C = 0.1\mu$ F to calculate other component values.
- 5. a) Why filter element sensitivity is important in filter design. Discuss single-parameter and multiparameter sensitivities in detail.
  - b) Design switched capacitor MOS filter which satisfies the given magnitudes response in Bode plot. You can choose reasonable clock frequency of your own.



Design a Butterworth forth order lowpass filter with half power frequency of 10KHz. The filter must be implement in leapfrog active filter.

[12]

[4+4]

[3+3]

[8]

[2+4]

[8]

# 31/5-15 TRIBHUVAN UNIVERSITY INSTITUTE OF ENGINEERING Examination Control Division 2058 Shrawan

Exam.			
Level	B.E.	Full Marks	80
Programme	BEN	Pass Marks	32
Year / Part	111/11	Time	3 hrs.
	Ale 2 anns 20 a és taxe en e <del>en años 2</del> a.		

[6+2]

[5]

[5] [6]

[6]

[6]

[3]

[5]

[6]

[5]

# Subject: - Filter Design

- ✓ Candidates are required to give their answers in their own words as far as practicable.
- ✓ Attempt <u>All</u> questions.
- The figures in the margin indicate <u>Full Marks</u>.
- <u>Assume missing data if necessary.</u>
- 1. a) Discuss the Butterworth approximation in filter design. Differentiate between Butterworth and Chebyshev approximations.
  - b) The following specifications are given for a Butterworth low-pass filter.

$$\alpha_p = -1 \text{ dB}, \ \alpha_s = 25 \text{ dB} \text{ and } \frac{\omega_s}{\omega_s} = 1.5$$

Determine:

- i) the filter order which is required to meet the above specifications.
- ii) the half-power frequency.
- 2. a) Discuss the need and importance of filter design in the field of electronics engineering.
  - b) Differentiate between an ideal brick-wall response and practical responses.
  - c) Define the following terms: halt-power point, band width, gain and attenuation.
- 3. a) Draw a near circuit diagram of a Tow-Thomas Biquad circuit. Explain the function of each of the three important blocks in the circuit. Derive the transfer function of each of the blocks as well as the overall transfer function. [2+3+5]
  - b) Discuss Design II method in Salen-key biquad design.
  - a) What is P-R function? Why a function need to be PR function? Explain with a suitable example.
    - b) Given F(s) is the driving point admittance function of an LC network. Synthesize the function

 $F(s) = \frac{4(s+1)(s+3)}{(s+2)(s+6)}$ 

- c) Explain properties of two port network.
- 5. a) Explain why Leapfrog simulation of passive filter is needed, use a suitable example to support your explanation.
  - b) What is Generalized Impedance Converter? Discuss the active simulation of grounded inductor in filter design.
  - c) Discuss the operation of a switched capacitor filter. Explain its application.

36/5-5 TRIBHUVAN UNIVERSITY INSTITUTE OF ENGINEERING Examination Control Division 2057 Bhadra

Exam.	Regular/Back		
Level	B.E.	Full Marks	80
Programme	BEX	Pass Marks	32
Year / Part	+II-/IT	Time	3 hrs.
rear/Part	77711	lime	j 3 nrs.

[6]

[4]

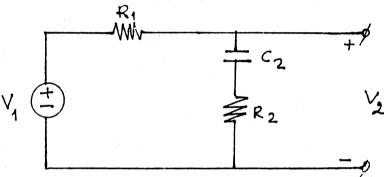
[6]

# Subject: - Filter Design

- Candidates are required toget their answers in their own words as far as practicable.
- Attempt <u>All</u> questions.

12 0308 E

- The figures in the margin indicate **<u>Full Marks</u>**.
- 1. a) Define half-power point and attenuation. Explain how can you define filter types from attenuation curve? [3+3]
  - b) Plot the magnitude and phase responses for given R-C filter circuit. Show the location of poles and zeros in s-plane and justify your plots. [8]



- 2. a) Define P-R function and explain its importance in realization of a network.
  - b) The driving point impedance of an one port L-C network is Z(s). Synthesize the driving point impedance in First Cauer form. [6]

$$z(s) = \frac{s(s^2 + 4)}{2(s^2 + 1)(x^2 + 9)}$$

- c) Discuss the properties of lossless two port network
- 3. a) Discuss Chebyshev approximation in filter design. Differentiate between Chebyshev and Inverse-Chebyshev approximations. [3+3]
  - b) Discuss Bessel-Thomson method of constant delay filter design.
- 4. a) What is Gain Enhancement? Explain why it is necessary in Sallen-Key active filter design? [2+4]
  - b) What is RC-CR transformation? Show that a low pass Sallen-Key active filter will be high-pass filter if RC-CR transformation is applied in low-pass Sallen-Key. [3+4]
  - c) Design a MFB biquad to meet following specification: G = 4,  $b_1 = 1.3$ , and  $b_0 = 1$  [6]

a) What is Frequency Dependent Negative Resistance? Explain how FDNR can replace the inductor in filter circuit? [2+4]

) Explain active simulation of passive filter using Leapfrog method. [6]

What is a switched capacitor filter and what are the limitations of this kind? Explain in detail with a suitable example. [2+4]

-