Examination Control Division 2075 Ashwin

Exam.	qui and reffit !	Back	4 Pollows
Level	BE	Full Marks	80
Programme	BCE	Pass Marks	32
Year / Part	IV/I	Time	3 hrs.

[4+2]

[6]

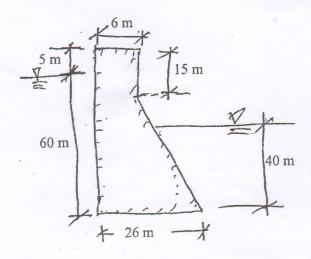
[4]

Subject: - Hydropower Engineering (CE704)

- ✓ Candidates are required to give their answers in their own words as far as practicable.
- ✓ Attempt <u>All</u> questions.
- ✓ The figures in the margin indicate Full Marks.
- ✓ Assume suitable data if necessary.
- What are the opportunities and challenges for Hydropower development in Nepal? Write your comments on the Hydropower Development Policy-2001 of Nepal.
- 2. Sketch and explain layouts of the run of river plant. Also explain the importance of storage hydropower plants over run of river plant. [3+3]
- 3. a) A RoR plant has a minimum flow of 30 m³/s and net head of 70 m. The overall efficiency of plant is 85%. Calculate the installed capacity of the plant (i) Without pondage (designed for pure RoR plant) and (ii) If the plant is designed for a peaking plant with 6 hours peaking. The plant has two set of unit such that one unit full capacity if operating during off peak hour. Total evaporation and other losses is 5% of the stored water.
 - b) Monthly flow volumes feeding a reservoir are given in the table. Determine the storage capacity required to supply the mean annual flow.

Month	1	12	3	14	15	6	7	8	9	10	11	12
Volume (10 ⁶ m ³)	296	386	504	714	810	1154	746	1158	348	150	223	182

- 4. a) Write about the "Middle third rule" in the design of concrete gravity dam? Describe with necessary derivation. [6]
 - b) A concrete gravity dam of given profile is purposed by a designer for implementation. The unit shear resistance and angle of resistance is 500 KN/m² and 35° respectively. $\gamma_{con} = 24 \, \text{KN/m}^3$, check the stability of dam against flotation, overturning and sliding.



5.	a)	Design a settling basin for a high head project in a river which utilizes $60 \text{ m}^3/\text{s}$ discharge and gross head of 300 m . The sediment particle larger than 0.15 mm (fall velocity = 1.5 cm/s) need to be trap in the basin. Consider effect of turbulence as well.	[7]
	b)	Design a hydraulic jump stilling basin for the flood discharge 28 m³/s/m flowing from an ogee spillway with the spillway crest 55 m above the downstream gravel river bed with a slope 1:1000 and Manning's roughness coefficient 0.028. Assume coefficients of discharge, depth and length are 0.75, 1.2 and 4.5 respectively. Also assume sp.gr of sediment as 2.65.	[10]
6.		scribe with governing equations the procedure to obtain the specific discharge through body of earthen dam with horizontal drain.	[6]
7.	a)	Find out the dimension of a forebay which accommodates a storage for 3 minutes of operation for a hydropower plant having following data:	[3]
		Design discharge = $20 \text{ m}^3/\text{s}$	
		Length of penstock = 300 m	
		Diameter of penstock = 2.20 m	
	b)	Discuss the various factors which govern the determination of economic diameter of a penstock. Find the wall thickness of penstock pipe if the internal diameter is 3.0 m which supplies water from a head of 220 m with a possibility of increase in pressure upto 40% due to transit condition. Take $\sigma_{st} = 1400 \text{kg/cm}^2$ and efficiency of	
		joint = 0.95.	[2+3]
8.	dis wit	termine the diameter of Francis turbine for a site where the net head is 110 m and charge 140 m ³ /sec having efficiency of 90%. Determine also the elevation of turbine th reference to the water surface in tailrace. Assume the turbine will have to drive a 50 cle generator.	[8]
9		nlain the different types of nower house use in hydronower project	[5]

Examination Control Division 2074 Ashwin

Exam.		Back	
Level	BE	Full Marks	80
Programme	BCE	Pass Marks	32
Year / Part	IV/I	Time	3 hrs.

Subject: - Hydropower Engineering (CE704)

✓ Candidates are required to give their answers in their own words as far as practicable.

✓ Attempt All questions.

✓ The figures in the margin indicate Full Marks.

✓ Assume suitable data if necessary.

1. Discuss about the Hydropower Development Policy 2058 of Nepal.

[6]

2. What are the various stages of hydropower planning? If you have been appointed as a water resources engineer in Water Resources Ministry and you are assigned to undertake various investigations related to water resources field. Discuss field investigations you carry out at various stages of the Hydropower project.

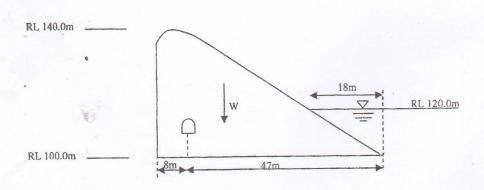
[2+6]

3. The hydrograph of a typical river of Nepal follows the equation as:

 $Q_t = 5.589t^2 - 51.275t + 139.94$; where Q_t is mean monthly discharge in m^3/s and 't' is time in months counted as October as the 1^{st} month and so on. A hydropower plant has to develop in this river with net head of 150m and overall efficiency as 85% and the environmental flow is not considered. [3+3+4]

- a) Calculate the installed capacity and firm energy for RoR Project that will be developed for design discharge as Q₄₀.
- b) If the project has to design as a Peaking Run of the river (PRoR) Project for 6 hrs daily peaking (3hrs in morning and 3hrs in evening) and with design discharge as Q₄₀. What is the installed capacity of the PRoR Project? Assume that the project is designed such a way that 50% of available flow is used during the off peak hours and remaining 50% of available flow is stored for peak hour generation. Neglect all the losses.
- 4. a) Check the stability of the overflow section of the gravity dam shown in figure. Assume the weight of concrete, gates, piers and weight of water over crest, $W_{total} = 3.0 \times 10^4 kN$. Moment of weight of concrete, gates, piers and water above crest etc. about toe $M_{toe} = 10^6$ kN-m. Neglect all forces other than weight, uplift pressure and water pressure. Also check for tension. Take $\mu = 0.75$ and q = 1400 kN/m².

[10]



	b)	Design a hydraulic jump stilling basin for the maximum discharge of $25\text{m}^3\text{s}^{-1}\text{m}^{-1}$ flowing from an overall spillway, with the spillway crest 50m above the downstream gravel river bed with a slope $S_0 = 0.001$ and $n = 0.028$.	[6]
	c)	What are the purposes of spillway? What are the advantages of ogee shape spillway? Explain.	
5.	a)	With considering turbulent effect, design a settling basin to remove the sediment size greater than 0.3 mm diameter. Assume design discharge of the basin is 8m ³ /s and trap efficiency as 90%.	[8]
	b)	Differentiate between pressurized and non-pressurized intakes.	[4]
6.	a)		
	b)	Discuss various shape of tunnel with their advantages.	[4]
7.	a)	A hydropower plant has design discharge of 60 m ³ /s and net head of 90m. Design Francis turbine for this power plant (number of turbine, specific speed, diameter and setting of turbine). Take turbine efficiency 94%.	
	b)	What are the functions of draft tube?	[2]
8.	Wı	ite about the structure and dimensioning of the power house?	[2+2]

E 3

Examination Control Division 2073 Shrawan

Exam.	New Back (2066 & Later Batch)				
Level	BE	Full Marks	80		
Programme	BCE	Pass Marks	32		
Year / Part	IV/I	Time	3 hrs.		

Subject: - Hydropower Engineering (CE704)

✓ Candidates are required to give their answers in their own words as far as practicable.

✓ Attempt <u>All</u> questions.

✓ The figures in the margin indicate Full Marks.

√ Assume suitable data if necessary.

1. Describe briefly the provision for licencing of Hydropower according to Hydropower Development Policy Nepal, 2058.

[6]

2. Lists out the minimum Checklist for Reconnaissance, prefeasibility and feasibility studies for hydropower development.

[7]

3. The power supplied by the state electricity authority throughout the year by steam power plant are as shown in table below.

[5+5]

Month	Power Supplied (MW)
Jestha	550
asar	500
shrawan	450
bhadra	380
asoj	330
kartik	280
mangsir	250
poush	220
Magh	200
falgun	150
chaitra	145
balsakh	100

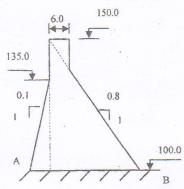
But the current demand forced them to have loadshedding. To minimize the loadshedding by providing at least power equivalent to Magh month throughout the year, Authority has decided to import power from neighbouring country for only 3 months i.e. Falgun, Chaitra and Baisakh as 50 MW, 55 MW and 100 MW respectively.

a) Despite importing power, authority felt that they can not provide uniform power of Magh throughout. So they decide to have a diesel plant for deficit. Estimate the minimum capacity

of diesel plant. (Use load duration curve for analysis)

b) If instead of above system (Steam plant +import+diesel plant), Authority has planned to provide the power in near future by constructing ROR hydropower plant by its own to substitute the current model. Derive the Flow duration curve for such new hydro project to supply the power demand given in table. Assume power demand is constant in future. 4. a) Check the stability of dam against overturning, sliding and material failure (stresses) with respect to worst location assuming that in addition to self weight, 25% of mass of dam will act as horizontal component (from upstream side), whereas 15% as upward vertical component as seismic load and will act at the CG of the section.

Assume unit weight of the concrete as 24 kN/m³, Assume unit weight of the concrete as 24 kN/m³, allowable compressive stress in foundation and concrete as 2,500 kN/m² and 3,000 kN m², angle of friction between concrete and foundation as 36° and unit shear resistance between foundation and dam as 700 kN/m². [4+4+2]



- b) Write with neat sketch, expressions for computing seepage and phreatic surface in Earthen dams for two cases; homogeneous and without drain and dam with toe drain. [2+3]
- c) Draw a neat sketch of side intake with all components. How do you calculate hydraulic loss at trash rack? [3+2]
- 5. a) What do you mean by sediment flushing in settling basin? Briefly explain the different type of flushing system used in hydropower in Nepal. [2+4]
 - b) With considering turbulent effect, design a settling basin to remove the sediment size greater than 0.3 mm diameter. Assume design discharge of the basin is 8 m³/s and trap efficiency as 90%. [6]
- 6. a) Derive an expression for minimum upsurge without damping effect in the surge chamber using continuity and momentum equations. [3+7]

In a storage hydropower plant, water is delivered from upper impounding reservoir through low pressure headrace tunnel and three high pressure penstocks to three francis turbine units. The elevation of reservoir and tailwater level are 320 m and 200 m above datum respectively. It is decided to design a simple surge tank between headrace tunnel and penstocks for sudden rejection or demand of two units. If the maximum and minimum water level elevation in the surge tank is limited to 330 m and 310 m above datum respectively due to topography and construction difficulty, determine the minimum area of surge tank and permissible length of low pressure headrace tunnel to fulfill the design objective.

Given data:

Discharge in tunnel: 100 m³/s

Head race tunnel: diameter-7 m and head loss in tunnel= 10 % of gross head of system.

Penstocks: each length 500 m, diameter 2.5 m, f = 0.016

- b) Write procedure to compute the dimensions of the forebay and write the equations used for such purpose. [3]
- 7. Drawing efficiency curves, discuss the performance characteristics of Pelton and Francis Turbines. What is the advantage of pelton turbine over Francis? Write down the principle behind setting of Francis turbine relative to the tail water level. [2+2+2+2]
- 8. Draw plan and sections of a powerhouse showing various components. Assume a Francis
 Trubine is used in this powerhouse to generate the electricity of 10 MW. [4]

Examination Control Division 2072 Chaitra

Exam.		Regular	
Level	BE	Full Marks	80
Programme	BCE	Pass Marks	32
Year / Part	IV / I	Time	3 hrs.

[6]

[8]

[3]

Subject: - Hydropower Engineering (CE704)

✓ Candidates are required to give their answers in their own words as far as practicable.

✓ Attempt <u>All</u> questions.

✓ The figures in the margin indicate Full Marks.

✓ Assume suitable data if necessary.

1. Discuss about the objectives and strategies of the Hydropower Development Policy-2001 (2058 BS) of Nepal.

2. Highlight the major studies and investigations carried out during reconnaissance, prefeasibility and feasibility studies.

3. A hydropower plant is to be planned in a Nepalese river, where the mean monthly flows for a typical year are as follows:

T	Month	Jan	Feb	Mar	Apr	May	Jun	Jul	Aug	Sep	Oct	Nov	Dec
($O(m^3/s)$	4.4	3.9	3.4	4.2	5.6	16.5	78.1	108.9	52.8	22.0	9.9	6.4

Other data pertaining to the plant are as follows:

Design Discharge

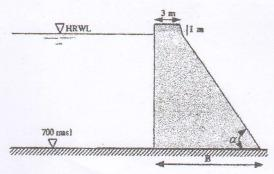
Full Supply Level

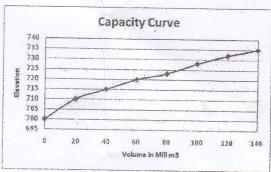
= 2250 masl

- Turbine Center line
- = 1650 masl
- Dia of 4.0 km long tunnel = 3.0 m, f=0.014
- Dia of 1.0 km long penstock = 2.2 m, f=0.012
- Hydraulic Efficiency, 95%; turbine efficiency, 93%; Generator Efficiency; Transformer efficiency, 99%

Considering only Frictional loss,

- a) Compute installed capacity, primary and secondary energy to be produced from the power plant assuming that 10% minimum flow to be released downstream. What is plant factor?
- b) The developer is interested to develop a daily peaking reservoir for 4 hours. What will be the capacity of the reservoir to satisfy daily peaking requirement?
- 4. a) A concrete gravity dam shown in figure below was constructed for development of hydropower project. The dam has a vertical upstream and inclined downstream face. The highest regulated water level (HRWL) of the dam is fixed at 1 m below the top crest level. At HRWL, the storage capacity of reservoir created by the dam is 60 mill m³. The reservoir capacity curve of the dam is shown in figure below. In a flood situation the 80 m long dam creat can serve as a spillway to discharge the flood. Assume density of concrete $\gamma_C = 24 \text{ KN/m}^3$ and the friction angle between the dam and foundation $\phi = 43^{\circ}$. [3+5+3+5]





- a) Find all main forces acting on the dam when the water level in the reservoir is at HRWL. Give your answer in terms of base width "B".
- b) Find the bottom width "B" and downstream inclined angle α, if dam is at state of moment equilibrium with respect to downstream dam toe. Use a factor of safety against overturning as 1.4.
- c) Is the dam free from tensile stress? Find the required unit shear resistance (cohesion) if the shear safety factor of the dam is $F_{SF}=2.5$.
- d) In a flood event the dam shown on figure overtopped but didn't fail. The outflow discharge over the dam crest was estimated to 320 m3/s. During this time, the reservoir water level was raised to 722.5 masl(m above sea level). Find the discharge coefficient and give your comments of the value.
- b) Drawing a neat sketch of Hydropower Intake, show major components. How do you minimize headloss in intake? [3+1]
- 5. Draw a neat sketch of ROR plant Headworks showing each component clearly in plan and section. Describe briefly the general requirements of such headworks for optimum functions for sediment loaded rivers.

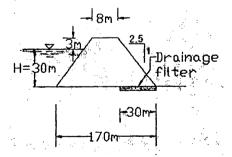
 [6+6]
- 6. a) Discuss various tunnelling methods used in Hydropower projects. Why do you provide tunnel supports? How are they realized? [4+2+2]
 - b) Explain with mathematical expression the optimization of penstock. [4]
- 7) A Francis turbine works under a head of 40 m and discharge Q = 10 m³/s. The speed of the runner is 300 rpm. At the inlet tip of the runner vane, the speed ratio is K_u=0.85 and flow ratio K_f=0.3. If the overall efficiency and hydraulic efficiency of turbine are 80% and 90% respectively. Assume discharge at the outlet is radial and velocity of flow is constant.
 [2+2+1+2+1+4]
 - a) power developed in KW.
 - b) Diameter and width of runner at inlet.
 - c) guide vane angle at inlet.
 - d) specific speed of turbine.
 - e) diameter of runner at outlet.
 - Dimension suitably the powerhouse (length, breadth and height) with sketch, if three such turbines were used in a power plant. Assume suitably any requirements for calculations.

Examination Control Division 2072 Kartik

Exam.	New Back (2066 & Later Batch)				
Level	BE	Full Marks	80		
Programme	BCE	Pass Marks	32		
Year / Part	IV / I	Time	3 hrs.		

Subject: - Hydropower Engineering (CE704)

- ✓ Candidates are required to give their answers in their own words as far as practicable.
- ✓ Attempt All questions.
- ✓ The figures in the margin indicate Full Marks.
- ✓ Assume suitable data if necessary.
- 1. Discuss about the advantages and disadvantages of hydropower projects comparing to other sources of energies. [6]
- What are the different stages of hydropower development? Explain the working principle
 of peaking run off river plant and show general arrangements of components with neat
 sketches. [2+3+3]
- 3. a) What do you mean by sediment yield and life of a reservoir? Explain various remedial measures that help to reduce the reservoir sedimentation. [1+3]
 - b) A hydropower plant receives design discharge of 25 m³/s from 150 m height. The annual output of the plant is 220 GWh. If he peak load demand is 30 MW, determine
 (i) annual load factor (ii) Capacity factor and (iii) Utilization factor. Assume overall efficiency of the plant equals to 85% and neglect head loss in the penstock. [2+2+2]
- 4. a) Following Figure shows the cross-section of an earthen dam having coefficient of permeability 1×10⁻⁶ m/s. Calculate the seepage discharge through the body of the dam with the help of phreatic line.
 [8]



- b) Write the purpose of use of filter material in earthen dam. Explain its design principle. [4]
- c) What are the factors to be considered in the dam site evaluation? Describe the different failure modes of a gravity dam? [4+4]
- 5. a) Find the dimensions of a settling basin for a high head project of Himalayan River which utilizes a discharge of 60 m³/s and a gross head of 100m. The sediment size to be removed is up to 0.15 mm. Consider the turbulence effect also. Draw the plan and section.

 [5+2]
 - b) What are the requirements of good intake? Explain different types of intake used in hydropower projects in Nepal with neat sketches. [2+3]

υ.	aj	with neat sketches.	[4]
	b)	In a hydropower project, the headrace tunnel of 4.5 m diameter and 2,500 m length carries 25 m^3 /s discharges to the surge tank of 10 m diameter. The penstock from surge tank to power house has 3.5 m diameter and 1000 m length. Considering the case of instantaneous closure, find the maximum height of surge tank required and time period of oscillation of wave. Assume friction factor = 0.02 .	[8]
7.	a)	Determine the size and setting height of the Francis turbine for a site having net head of 150 m, discharge is 160 m ³ /s and efficiency of 85%.	[4]
	b)	Water is being supplied to a pelton wheel under a head of 300 m through a 100 mm diameter pipes. If the quantity of water supplied to the wheel is 1.50 m ³ /s, find the number of jets in the wheel. Assume coefficient of velocity is 0.96.	[4]
8.		nat are the different types of power houses used in hydropower? Explain their relative tability considering the field conditions.	[4]

Examination Control Division 2071 Chaitra

Exam.		Regular			
Level	BE	Full Marks	80		
Programme	BCE	Pass Marks	32		
Year / Part	IV / I	Time	3 hrs.		

Subject: - Hydropower Engineering (CE704)

- Candidates are required to give their answers in their own words as far as practicable.
- Attempt All questions.
- The figures in the margin indicate Full Marks.
- Assume suitable data if necessary.
- 1. Discuss the advantages and disadvantages of hydropower over other sources of energy.

[3+3]

2.. Differentiate between pre-feasibility and feasibility studies of a hydropower project with explaining the site specific hydrological and topographical investigations.

[8]

3. a) A hydropower project is planned to develop in a Nepalese River having net head of 150 m, turbine efficiency of 90% and generator efficiency of 95% with the monthly [3+2+3] hydrograph as shown below:

Months	•	1	1	,	i				•	1		
Q (m ³ /sec)	100	80	60	50	40	30	40	50	70	110	150	120

As an environmental flow, a minimum flow of 10% of each month is mandatory.

If the storage project is designed with full regulation of annual hydrograph find out: the capacity of the reservoir; installed capacity of the power plant, and annual energy generation.

a) Design an elementary profile of a gravity dam made of stone masonry using following

[8]

R.L of base of dam = 198 m

HFL = 228 m

Sp. gravity of masonry = 2.4

Safe compressive stress in masonry = 1200 KN/m^2

 $\tan \phi = 0.70$

Seepage coefficient = 1

b) Show with neat sketch, various seepage control measures in embankment dam.

[6]

c) Discuss with sketch the arrangement and suitability of 3 different types of spillways used in a headworks.

[2×3]

Differentiate between pressurized and non-pressurized intakes in RoR system.

[3]

esign the settling basin from the particle size and concentration approach and calculate the trap efficiency from the following data. (Refer figure 3 &4)

[8]

Design discharge = 80 m³/s

Number of basin = 2

Installed capacity of the plant = 110 MW

Water temperature = 12°C

Particle size to be removed = 0.2 mm

Manning's constant (n) = 0.01

Flushing discharge = 1 m³/s

(If flushing system is continuous)

Assume other necessary data if needed. If the flushing system is changed to intermittent with single basin what are the changes, describe with suitable reason.

c) What are minimum performance standards of the sound headworks.

[3]

[7+1]

[4]

- 6. a) Design a forebay using following data sets:
 - $Q = 15 \text{ m}^3/\text{s}$

Storage requirements = 4 minutes

Length of penstock = 500 m

Diameter of penstock = 2 m

- b) Discuss various tunneling methods used in Hydropower projects. What is the purpose of shotcreting? Discuss the procedure. [4+2+2]
- 7. Design a pelton wheel turbine for a hydropower plant having net head of 310 m and
- discharge of 5m³/s. Take the efficiency of the turbine as 90%. What will be the specific speed of such turbine?
- 8. Describe with sketch different types of power house and their general arrangement.

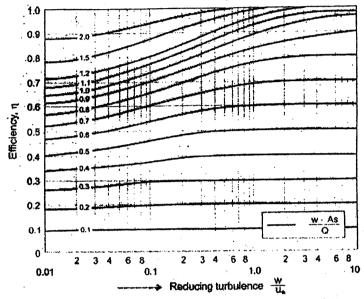


Figure 3: Camps Diagram

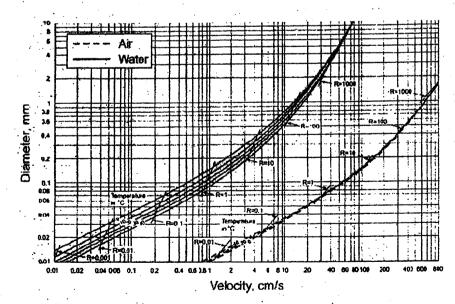


Figure 4: Fall velocity of quartz spheres in water and air after Rouse

Examination Control Division 2070 Chaitra

Exam.		Regular	
Level	BE	Full Marks	80
Programme	BCE	Pass Marks	32
Year / Part	IV / I	Time	3 hrs.

Subject: - Hydropower Engineering (CE704)

- ✓ Candidates are required to give their answers in their own words as far as practicable.
- ✓ Attempt All questions.
- ✓ The figures in the margin indicate Full Marks.
- ✓ Necessary figures are attached herewith.
- ✓ Assume suitable data if necessary.
- 1. a) "Most of the political parties of Nepal are determined to avoid Load Sheding during 5 years in their menufesto" Do you agree with their commitment during this period? What approach need to be taken for hydropower development in Nepal to meet the demand rate up to 2020.

[2+3]

b) Explain site specific hydrological, geological and topographical investigations to be carried out during the pre feasibility study level of a hydropower project.

[5]

2. Hydropower project is planned to develop in a river having net head of 100 m and overall efficiency of 85% with the monthly hydropgraph as shown below.

Month	Jan	Feb	Mar	Apr	May	Jun	Jul	Aug	Sep	Oct	Nov	Dec
Discharge	100	120	140	300	320	1800	2000	2500	2100	900	500	300

- i) Calculate installed capacity, annual spill energy and firm energy if RoR project is designed based on the 40% probability of exceedence flow. [2+2+2]
- ii) If the storage project is developed with full regulation of annual hydrograph (design discharge is equal to average monthly flow), Calculate the storage requirements.
 [2]
- iii) Calculate the installed capacity and annual energy generation from the storage project as mentioned in above case. [2+2]
- 3. a) Show that the resultant force in a concrete gravity dam should pass within the middle third of the base width in order to avoid tension in the heel. [6]
 - b) Design a hydraulic jump stilling basin at the toe of the spillway with the following data; [9]

Discharge = $80 \text{ m}^3/\text{s}$

Width of the spillway = 8m

Spillway crest level = 96.00m

River bed level = 65.00m

Tril water level = 71.00 m

Coefficient of discharge = 0.7

Downstream bed slope (i) = 1:500 and Manning's roughness coefficient = 0.016 and ratio of length of stilling basin and sequent depth = 5.1

- c) Explain very briefly three types of gates and its working mechanism with sketches widely practiced in hydropower projects in Nepal.
- d) Determine the seepage discharge for the earthen dam having 33 m total height with 3m width impervious central core. Take top width of the dam is 7m and freeboard 3m. The coefficient of permeability of dam material is 4×10^{-6} m/sec and that of impervious core is 4×10^{-8} m/sec. The upstream and downstream slope of the dam is 3:1 and 2.5:1 respectively.

[5]

[1+3]

4. a) Find out the dimension of a continuous flushing settling basin for a high head project in Himalayan River which utilizes a discharge of 60 m³/s and head of 300 m the sediment particles larger than 0.15 mm have to be trapped efficiency 95% in the basin. Consider the effect of the turbulence and check the length of basin using Valikanov's relation of the density of the silty water of 1.105 ton/m³. Draw plan and [6+3]section of the basin showing major components. b) Explain the general requirements of a functional ROR headworks. [3] What do you mean by hydraulic design of tunnel? Explain the selection criteria of tunnel alignment. [2+2] b) What are the design considerations of Forebay? Design a Forebay with turbine discharge 12m³/sec, water is conveyed from Forebay to powerhouse by two number of penstock of 2 m diameter each. Take retention time 3 minute and limiting velocity [2+4]0.2 m/sec. c) Why restricted origice type is more efficient than simple cylindrical type. [2] 6. a) Design specific speed, turbine diameter and setting of the Francis turbine in a hydropower project having net head of 150 m and design discharge of 25 m³/sec. Take turbine efficiency 81%. [2+2+2]b) What are the conditions Francis turbines are preferable than Pelton turbine? [4]

Examination Control Division 2070 Ashad

Exam.	New Back (2	066 & Later	Batch)
Level	BE	Full Marks	80
Programme	BCE	Pass Marks	32
Year / Part	IV / I	Time	3 hrs.

Subject: - Hydropower Engineering (CE704)

- ✓ Candidates are required to give their answers in their own words as far as practicable.
- ✓ Attempt All questions.
- ✓ The figures in the margin indicate Full Marks.
- ✓ Assume suitable data if necessary.
- 1. List out the major features of Hydropower Development policy 2001. Is the policy able to attract private sector? Write your comments.
- 2. a) Drawing neat sketch (plan and section with all components), discuss the principal characteristics of diversion type storage hydropower plant.
 - b) Highlight the major studies and investigations carried out during reconnaissance, prefeasibility and feasibility studies.
- 3. The mean monthly flow of a typical Nepalese river is as follows:

[2+4+2]

[6]

[4]

[4]

Month	Jan	Feb	Mar	Apr	May	Jun	Jul	Aug	Sep	Oct	Nov	Dec
$Q (m^3/s)$	80	(74)	83	100	130	222	600	800	590	240	120	100

- i) Calculate the installed capacity of a plant based on minimum flow of the river without pondage (if the plant is designed for pure run of river plant) with net head of 200 m and overall efficiency of a plant is 85%.
- ii) The plant has three sets of units (turbine and generator) such that one unit with full capacity is operated during off peak hour. If the plant is designed for a peaking plant with 4 hour peaking (morning 2 hour and evening 2 hour), what will be the installed capacity of a plant?
- iii) What will be the increase in benefit from peaking if peak hour energy rate is Rs 12/kWh and off peak energy rate is Rs 6/kWh during minimum flow month?
- 4. a) A concrete gravity dam on the rocky foundation is acted by the upstream horizontal hydrostatic force of 4.50 million KN and by the downstream the same of 0.50 million KN. Determine the volume of concrete works (r_{con} = 24 KN/m³), neglecting bond stress and up lift force and taking a factor of safety on the horizontal thrust of 2.5 and a friction coefficient between the concrete and rock of 0.65.
 - b) Write with necessary sketch and their hydraulies, any three types of spillways used in a head works of a hydropower plant.
 - c) Explain causes of failure of earthen dam. What criteria do you adopt for safe design of earthen dam? [2+4]
- 5. a) Discuss the requirements of a functional RoR headworks. Drawing a typical plan of such headworks, discuss how these requirements are fulfilled. [2+3]
 - b) Find out the dimension of a settling basin with turbulent flow for a high-head hydropower plant, which utilizes a discharge of 40 m³/s. The sediment particles coarser than 0.15 mm ($\omega = 1.5$ cm/s) have to be trapped in the basin. Draw plan and sections (cross and longitudinal) showing major components and flushing arrangement. [3+3]
 - c) If you have allocated about 10% volume for sediment storage and overall trapping efficiency of settling basin is 40%, find out the frequency of flushing of settling basin, when the sediment concentration is 2000 ppm.

[3]

[8]

[6]

Terreronx remember of the remainst remember of the remainst remember of the remainst remainst

- 6. a) The design discharge through the tunnel of a hydropower project is 60 m³/s is conveyed by three number of penstock to the turbine of 2 m diameter each. Take the length of tunnel is 7 km, diameter of tunnel is 10 m, friction factor of tunnel is 0.016, friction factor of penstock = 0.04 and velocity of wave in penstock = 1800 m/sec. If the surge tank of 30 m diameter has been provided at the end of the tunnel, find the following: (i) maximum up-surge and down-surge in the tank (ii) water hammers pressure (iii) Time of oscillation of wave. [4+2+2]
 - b) Discuss with sketch, types of tunnel supports and their necessity?

[3+1]

- 7. What do you mean by setting of turbine? The pipe line 1200 meter supplies water to 3 single jet pelton wheels. The need above the nozzle is 360 m. The velocity coefficient for the nozzle is 0.98 and the coefficient of the friction for the pipe line is 0.02. The turbine efficiency is 0.85. The specific speed of turbine is 15.3 rpm and loss head is 18 meter in pipeline due to friction. If the operating speed of each turbine is 560 rpm, determine (i) Total power developed (ii) Discharge (iii) Diameter of each jet and diameter of pipe line.
- 8. Drawing a section of vertical axis Francis turbine in a powerhouse, show the different parts of powerhouse structure.

[4]

Examination Control Division 2069 Chaitra

Exam.	Regular							
Level	BE	Full Marks	80					
Programme	BCE	Pass Marks						
Year / Part	IV / I	Time	3 hrs.					

Subject: - Hydropower Engineering (CE704)	***************************************
 ✓ Candidates are required to give their answers in their own words as far as practicable. ✓ Attempt <u>All</u> questions. ✓ The figures in the margin indicate <u>Full Marks</u>. ✓ Assume suitable data if necessary. 	
What are the objectives of Hydropower Development Policy 2001? Explain five a features provisioned in Hydropower Development Policy 2001 for the development hydropower in Nepal.	
2. a) Prepare a three alternative layouts plan and sectional drawings of the l Hydropower plants.b) What are the stages of hydropower development cycle?	ROR [6] [2]
 4. a) Draw uplift pressure diagram (i) for dam holding 50 m water depth at upstream vertical face with top and bottom width 10 m and 30 m respectively. Uplift matconsidered to be acting an 60% of the area of section. Tail water depth is 5 m. (ii the same dam there is a drainage gallery at 6 m from face. b) The u/s and d/s slope of a homogeneous earthen dam with 12m toe drain are 2:1 3:1 (H:V) respectively. The water depth at u/s of dam is 50m. The dam has a width of 20m and free board is of 5m. The coefficient of permeability of dam mat is 2.5 cm/hr calculate (i) Specific discharge through the body of dam (ii) co-ordinate of phreatic line. 	ream y be) for [3+2] and crest erial inate [10]
c) With appropriate drawings illustrate the general arrangement of intake for sto plants.	rage [5]
5. a) How are the control of bed load and floating debris in ROR intake done? Explain appropriate plan and sectional drawings of the system.b) Compute the dimension of periodic type settling basin considering and with the dimension of periodic type settling basin considering and with the dimension of periodic type settling basin considering and with the dimension of periodic type settling basin considering and with the dimension of periodic type settling basin considering and with the dimension of periodic type settling basin considering and with the dimension of periodic type settling basin considering and with the dimension of periodic type settling basin considering and with the dimension of periodic type settling basin considering and with the dimension of periodic type settling basin considering and with the dimension of periodic type settling basin considering and with the dimension of periodic type settling basin considering and with the dimension of periodic type settling basin considering and with the dimension of periodic type settling basin considering and with the dimension of periodic type settling basin considering and with the dimension of periodic type settling basin considering the dimension of periodic type settling basin considering the dimension of periodic type settling the dimension of periodic type settli	[6] hout
considering the turbulence effect for a hydropower plant through settling the Take, Settling velocity = 6 cm/sec Discharge = 5m ³ /sec Particle size to be removed = 0.2 mm Depth of basin = 2.4 m	eory. [8]
6. a) A power station is fed by a 4000m long concrete lined tunnel of 5.0 m dia and 60 long pressure shaft of 4.0 m dia operating under a gross head of 250 m. If the de discharge of the plant is 60 m ³ /sec and the friction factors in tunnel and pressure are 0.014 and 0.012 respectively,	sign
 i) Compute the sectional area required for mass oscillation in a surge tank ii) Maximum upsurge and downsurge levels iii) If the headwater level is 1048 m, find out the invert level of the headrace tunn 	[3] [3] el at
surge tank b) Explain the importance of tunnel lining.	[3] [3]
 Discuss the various types of reaction and impulse turbines used in a hydropower p Discuss their suitability and major performance characteristics. Discuss the arrangement in a typical surface powerhouse. How do you compute the b 	[8]
dimensions of such building?	[2+2]